# Ahnlab

# MDS, MDS with MTA, and MDS Manager v2.1

# **Security Target**

Version 1.5 January 2021

**Document prepared by** 



www.lightshipsec.com

# **Document History**

Version	Date	Author	Description
1.0	12 Sep 2019	L Turner	Release for certification.
1.1	17 Sep 2019	L Turner	Sanitize for publication.
1.2	27 Sep 2019	L Turner	Certification updates and NIAP TDs.
1.3	4 Oct 2019	L Turner	Finalize for publication.
1.4	21 Oct 2019	L Turner	Address lab observations.
1.5	21 Jan 2021	L Turner	Add additional hardware platforms.

# **Table of Contents**

1	Intro	ductionduction	5	
	1.1	Overview	5	
	1.2	Identification		
	1.3	Conformance Claims	5	
	1.4	Terminology	7	
2	TOE	Description	8	
	2.1	Type	0	
	2.1	Usage		
	2.2	Security Functions		
	2.4	Physical Scope		
	2.5	Logical Scope		
3	Secu	ırity Problem Definition		
		Threats		
	3.1 3.2	Assumptions		
	3.3	Organizational Security Policies		
4		ırity Objectives		
5	Secu	ırity Requirements	16	
	5.1	Conventions		
	5.2	Extended Components Definition		
	5.3	Functional Requirements		
	5.4	Assurance Requirements	31	
6	TOE	Summary Specification	32	
	6.1	Security Audit	32	
	6.2	Cryptographic Support		
	6.3	Identification and Authentication		
	6.4	Security Management		
	6.5	Protection of the TSF		
	6.6 6.7	TOE Access		
7	Ratio	onale	41	
	7.1	Conformance Claim Rationale	41	
	7.2	Security Objectives Rationale		
	7.3	Security Requirements Rationale	41	
A	nnex A:	Extended Components Definition	44	
	Security	/ Audit (FAU)	44	
	Cryptoc	graphic Support (FCS)	49	
		ration and Authentication (FIA)		
	User Id	entification and Authentication (FIA_UIA_EXT)	77	
	User au	thentication (FIA_UAU_EXT)tithentication (FIA_UAU_EXT)tication using X.509 certificates (FIA_X509_EXT)	79	
	Authen	tication using X.509 certificates (FIA_X509_EXT)	80	
	Protection of the TSF (FPT)83 Protection of Administrator Passwords (FPT_APW_EXT)84			
	Protecti	on of Administrator Passwords (FPT_APW_EXT)	84	
		If-Test (FPT_TST_EXT)		
		Update (FPT_TUD_EXT)amps (FPT_STM_EXT)		
		ccess (FTA)		
	10L 700639 (1 17)			

Communication (FCO)	92
List of Tables	
Table 1: Evaluation identifiers	5
Table 2: NIAP Technical Decisions	5
Table 3: Terminology	
Table 4: CAVP Certificates	
Table 5: TOE models	
Table 6: Threats	
Table 7: Assumptions	13
Table 8: Organizational Security Policies	14
Table 9: Security Objectives for the Operational Environment	14
Table 10: Summary of SFRs	
Table 11: Audit Events	18
Table 12: Assurance Requirements	31
Table 13: HMAC Characteristics	33
Table 14: Private Keys	38
Table 15: Passwords	39
Table 16: NDoDD SED Pationals	11

# 1 Introduction

#### 1.1 Overview

This Security Target (ST) defines the AhnLab MDS, MDS with MTA, and MDS Manager v2.1 Target of Evaluation (TOE) for the purposes of Common Criteria (CC) evaluation.

#### 1.2 Identification

**Table 1: Evaluation identifiers** 

Target of Evaluation	AhnLab MDS, MDS with MTA, and MDS Manager v2.1 See Table 5 for build numbers and hardware models.
Security Target	AhnLab MDS, MDS with MTA, and MDS Manager v2.1 Security Target, v1.5

### 1.3 Conformance Claims

- 2 This ST supports the following conformance claims:
  - a) CC version 3.1 revision 5
  - b) CC Part 2 extended
  - c) CC Part 3 conformant
  - d) collaborative Protection Profile for Network Devices, v2.1
  - e) NIAP Technical Decisions per Table 2

**Table 2: NIAP Technical Decisions** 

TD#	Name	Rationale if n/a
TD0395	NIT Technical Decision for Different Handling of TLS1.1 and TLS1.2	FCS_TLSS_EXT.2 not claimed
TD0396	NIT Technical Decision for FCS_TLSC_EXT.1.1, Test 2	FCS_TLSC not claimed
TD0397	NIT Technical Decision for Fixing AES-CTR Mode Tests	AES-CTR not claimed
TD0398	NIT Technical Decision for FCS_SSH*EXT.1.1 RFCs for AES-CTR	AES-CTR not claimed
TD0399	NIT Technical Decision for Manual installation of CRL (FIA_X509_EXT.2)	
TD0400	NIT Technical Decision for FCS_CKM.2 and elliptic curve-based key establishment	

TD#	Name	Rationale if n/a
TD0401	NIT Technical Decision for Reliance on external servers to meet SFRs	
TD0402	NIT Technical Decision for RSA-based FCS_CKM.2 Selection	
TD0407	NIT Technical Decision for handling Certification of Cloud Deployments	TOE is not a cloud deployment.
TD0408	NIT Technical Decision for local vs. remote administrator accounts	
TD0409	NIT decision for Applicability of FIA_AFL.1 to keybased SSH authentication	
TD0410	NIT technical decision for Redundant assurance activities associated with FAU_GEN.1	
TD0411	NIT Technical Decision for FCS_SSHC_EXT.1.5, Test 1 - Server and client side seem to be confused	
TD0412	NIT Technical Decision for FCS_SSHS_EXT.1.5 SFR and AA discrepancy	
TD0423	NIT Technical Decision for Clarification about application of Rfl#201726rev2	
TD0424	NIT Technical Decision for NDcPP v2.1 Clarification - FCS_SSHC/S_EXT1.5	
TD0425	NIT Technical Decision for Cut-and-paste Error for Guidance AA	
TD0447	NIT Technical Decision for Using 'diffie-hellman-group-exchange-sha256' in FCS_SSHC/S_EXT.1.7	
TD0448	NIT Technical Decision for Documenting Diffie- Hellman 14 groups	
TD0449	NIT Technical Decision for Identification of usage of cryptographic schemes	
TD0450	NIT Technical Decision for RSA-based ciphers and the Server Key Exchange message	
TD0451	NIT Technical Decision for ITT Comm UUID Reference Identifier	
TD0452	NIT Technical Decision for FCS_(D)TLSC_EXT.X.2 IP addresses in reference identifiers	FCS_TLSC not claimed

TD#	Name	Rationale if n/a
TD0453	NIT Technical Decision for Clarify authentication methods SSH clients can use to authenticate SSH se	

# 1.4 Terminology

**Table 3: Terminology** 

Term	Definition
APT	Advanced Persistent Threat
CC	Common Criteria
EAL	Evaluation Assurance Level
MDS	Malware Defense System
MTA	Message Transfer Agent
NDcPP	collaborative Protection Profile for Network Devices
PP	Protection Profile
TOE	Target of Evaluation
TSF	TOE Security Functionality

# **2** TOE Description

### **2.1** Type

The TOE is a network device that provides malware and Advanced Persistent Threat (APT) detection services within a network. The TOE operates with agents in the operational environment.

### 2.2 Usage

An example TOE deployment is shown in Figure 1. Each device shown enclosed in dotted red boxes below is a separate instance of the TOE.

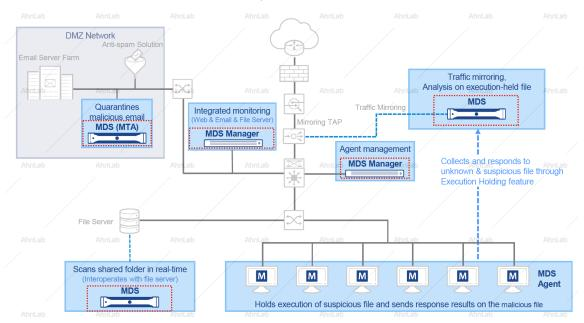


Figure 1: TOE Deployment

- 5 The TOE is a single instance of any of the following devices:
  - a) **MDS.** Malware Defense System device. The MDS software is architecturally comprised of the following components:
    - i) Analyzer (Detection/Analysis)
    - ii) Data Viewer (Monitoring)
    - iii) Host Controller (Agent Management)
  - b) MDS with MTA. Malware Defense System device with Message Transfer Agent (MTA)¹ enabled via purchase of a separate license. The MDS with MTA software is architecturally comprised of the following components:
    - i) Analyzer (Detection/Analysis)
    - ii) Data Viewer (Monitoring)
    - iii) Host Controller (Agent Management)

Page 8 of 94

<sup>&</sup>lt;sup>1</sup> MTA provides email malware detection capabilities.

c) MDS Manager. Malware Defense System Manager device for dedicated agent management. The MDS Manager software is architecturally comprised of the following components:

- i) Data Viewer (Monitoring)
- ii) Host Controller (Agent Management)
- Each device individually fulfills the Security Functional Requirements (SFRs) specified in this Security Target.
- Figure 2 shows the TOE management interfaces, with the focus of evaluation activities being the management plane of the TOE.

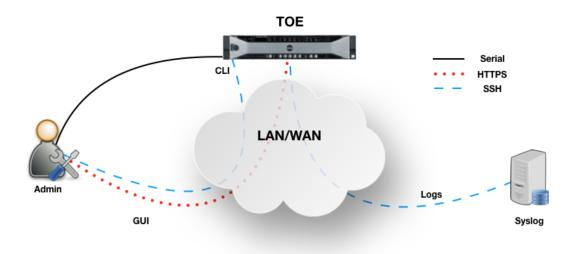


Figure 2: TOE management interfaces

- 8 The TOE interfaces are as follows:
  - a) **CLI.** Administrative CLI via direct serial connection or SSH.
  - b) **GUI.** Administrator access via Web GUI over HTTPS.
  - c) **Logs.** Logs are transmitted to a Syslog server via SSH.

### 2.3 Security Functions

- 9 The TOE provides the following security functions:
  - a) **Protected Communications.** The TOE protects the integrity and confidentiality of communications as noted in section 2.2 above.
  - b) **Secure Administration.** The TOE enables secure management of its security functions, including:
    - i) Administrator authentication with passwords
    - ii) Configurable password policies
    - iii) Role Based Access Control
    - iv) Access banners
    - v) Management of critical security functions and data

- vi) Protection of cryptographic keys and passwords
- c) **Trusted Update.** The TOE ensures the authenticity and integrity of software updates.
- d) System Monitoring. The TOE generates logs of security relevant events. The TOE stores logs locally and is capable of sending log events to a remote audit server.
- e) **Self-Test.** The TOE performs a suite of self-tests to ensure the correct operation and enforcement of its security functions.
- f) **Cryptographic Operations.** The TOE implements a cryptographic module. Relevant Cryptographic Algorithm Validation Program (CAVP) certificates are shown in Table 4.

**Table 4: CAVP Certificates** 

Algorithm Capabilities	Certificate
AES-CBC	C1077
RSA KeyGen (186-4)	
RSA SigGen (186-4)	
RSA SigVer (186-4)	
SHA-1, SHA-256	
HMAC-SHA-1, HMAC-SHA-256	
Counter DRBG	

# 2.4 Physical Scope

The physical boundary of the TOE includes the hardware models shown in Table 5. The TOE hardware is delivered to the customer via commercial courier.

Table 5: TOE models

Product	Device	Storage	Device Software
MDS &	MDS 4000	2TB	2.1.13.26 (Build 926)
MDS with MTA	MDS 4000A	2TB	
	MDS 8000	4TB	
	MDS 8000A	4TB	
	MDS 10000	8TB	
	MDS 10000A	8TB	

Product	Device	Storage	Device Software
MDS Manager	MDS Manager 5000AR	6TB	2.1.13.26 (Build 1170)
	MDS Manager 5000BR		
	MDS Manager 10000AR	12TB	
	MDS Manager 10000BR		

#### 2.4.1 Guidance Documents

- 11 The TOE includes the following guidance documents:
  - a) AhnLab MDS, MDS with MTA, and MDS Manager v2.1 Common Criteria Guide, v1.2 (PDF)
  - b) AhnLab MDS 2.1.13 Installation Guide (PDF)
  - c) AhnLab MDS 2.1.13 Administrator's Guide (PDF)
  - d) AhnLab MDS 2.1.13 CLI Reference Book (PDF)
  - e) AhnLab MDS Manager 2.1.13 Installation Guide (PDF)
  - f) AhnLab MDS Manager 2.1.13 Administrator's Guide (PDF)
  - g) AhnLab MDS Manager 2.1.13 CLI Reference Book (PDF)
  - h) AhnLab MDS (MTA License Applied) 2.1.13 Installation Guide (PDF)
  - i) AhnLab MDS (MTA License Applied) 2.1.13 Administrator's Guide (PDF)
  - j) AhnLab MDS (MTA License Applied) 2.1.13 CLI Reference Book (PDF)

#### 2.4.2 Non-TOE Components

- The TOE operates with the following components in the environment:
  - a) Audit Server. The TOE is capable of sending audit events to a Syslog server.

# 2.5 Logical Scope

The logical scope of the TOE comprises the security functions defined in section 2.3.

# 3 Security Problem Definition

The Security Problem Definition is reproduced from section 4 of the NDcPP.

### 3.1 Threats

**Table 6: Threats** 

Identifier	Description
T.UNAUTHORIZED_ ADMINISTRATOR_ ACCESS	Threat agents may attempt to gain Administrator access to the network device by nefarious means such as masquerading as an Administrator to the device, masquerading as the device to an Administrator, replaying an administrative session (in its entirety, or selected portions), or performing man-in-the-middle attacks, which would provide access to the administrative session, or sessions between network devices. Successfully gaining Administrator access allows malicious actions that compromise the security functionality of the device and the network on which it resides.
T.WEAK_ CRYPTOGRAPHY	Threat agents may exploit weak cryptographic algorithms or perform a cryptographic exhaust against the key space. Poorly chosen encryption algorithms, modes, and key sizes will allow attackers to compromise the algorithms, or brute force exhaust the key space and give them unauthorized access allowing them to read, manipulate and/or control the traffic with minimal effort.
T.UNTRUSTED_ COMMUNICATION_ CHANNELS	Threat agents may attempt to target network devices that do not use standardized secure tunnelling protocols to protect the critical network traffic. Attackers may take advantage of poorly designed protocols or poor key management to successfully perform man-in-the-middle attacks, replay attacks, etc. Successful attacks will result in loss of confidentiality and integrity of the critical network traffic, and potentially could lead to a compromise of the network device itself.
T.WEAK_ AUTHENTICATION_ ENDPOINTS	Threat agents may take advantage of secure protocols that use weak methods to authenticate the endpoints – e.g. a shared password that is guessable or transported as plaintext. The consequences are the same as a poorly designed protocol, the attacker could masquerade as the Administrator or another device, and the attacker could insert themselves into the network stream and perform a man-in-the-middle attack. The result is the critical network traffic is exposed and there could be a loss of confidentiality and integrity, and potentially the network device itself could be compromised.
T.UPDATE_ COMPROMISE	Threat agents may attempt to provide a compromised update of the software or firmware which undermines the security functionality of the device. Non-validated updates or updates validated using non-secure or weak cryptography leave the update firmware vulnerable to surreptitious alteration.
T.UNDETECTED_ ACTIVITY	Threat agents may attempt to access, change, and/or modify the security functionality of the network device without Administrator awareness. This could result in the attacker finding an avenue (e.g., misconfiguration, flaw in the product) to compromise the device and

Identifier	Description
	the Administrator would have no knowledge that the device has been compromised.
T.SECURITY_ FUNCTIONALITY_ COMPROMISE	Threat agents may compromise credentials and device data enabling continued access to the network device and its critical data. The compromise of credentials includes replacing existing credentials with an attacker's credentials, modifying existing credentials, or obtaining the Administrator or device credentials for use by the attacker.
T.PASSWORD_ CRACKING	Threat agents may be able to take advantage of weak administrative passwords to gain privileged access to the device. Having privileged access to the device provides the attacker unfettered access to the network traffic, and may allow them to take advantage of any trust relationships with other network devices.
T.SECURITY_ FUNCTIONALITY_ FAILURE	An external, unauthorized entity could make use of failed or compromised security functionality and might therefore subsequently use or abuse security functions without prior authentication to access, change or modify device data, critical network traffic or security functionality of the device.

# 3.2 Assumptions

**Table 7: Assumptions** 

Identifier	Description
A.PHYSICAL_ PROTECTION	The network device is assumed to be physically protected in its operational environment and not subject to physical attacks that compromise the security and/or interfere with the device's physical interconnections and correct operation. This protection is assumed to be sufficient to protect the device and the data it contains. As a result, the cPP will not include any requirements on physical tamper protection or other physical attack mitigations. The cPP will not expect the product to defend against physical access to the device that allows unauthorized entities to extract data, bypass other controls, or otherwise manipulate the device.
A.LIMITED_ FUNCTIONALITY	The device is assumed to provide networking functionality as its core function and not provide functionality/services that could be deemed as general purpose computing. For example, the device should not provide a computing platform for general purpose applications (unrelated to networking functionality).
A.NO_THRU_ TRAFFIC_ PROTECTION	A standard/generic network device does not provide any assurance regarding the protection of traffic that traverses it. The intent is for the network device to protect data that originates on or is destined to the device itself, to include administrative data and audit data. Traffic that is traversing the network device, destined for another network entity, is not covered by the NDcPP. It is assumed that this protection will be covered by cPPs for particular types of network devices (e.g., firewall).

Identifier	Description
A.TRUSTED_ ADMINISTRATOR	The Security Administrator(s) for the network device are assumed to be trusted and to act in the best interest of security for the organization. This includes being appropriately trained, following policy, and adhering to guidance documentation. Administrators are trusted to ensure passwords/credentials have sufficient strength and entropy and to lack malicious intent when administering the device. The network device is not expected to be capable of defending against a malicious Administrator that actively works to bypass or compromise the security of the device.
A.REGULAR_ UPDATES	The network device firmware and software is assumed to be updated by an Administrator on a regular basis in response to the release of product updates due to known vulnerabilities.
A.ADMIN_ CREDENTIALS_ SECURE	The Administrator's credentials (private key) used to access the network device are protected by the platform on which they reside.
A.RESIDUAL_ INFORMATION	The Administrator must ensure that there is no unauthorized access possible for sensitive residual information (e.g. cryptographic keys, keying material, PINs, passwords etc.) on networking equipment when the equipment is discarded or removed from its operational environment.

# 3.3 Organizational Security Policies

**Table 8: Organizational Security Policies** 

Identifier	Description
P.ACCESS_BANNER	The TOE shall display an initial banner describing restrictions of use, legal agreements, or any other appropriate information to which users consent by accessing the TOE.

# 4 Security Objectives

The security objectives are reproduced from section 5 of the NDcPP.

**Table 9: Security Objectives for the Operational Environment** 

Identifier	Description
OE.PHYSICAL	Physical security, commensurate with the value of the TOE and the data it contains, is provided by the environment.
OE.NO_GENERAL_ PURPOSE	There are no general-purpose computing capabilities (e.g., compilers or user applications) available on the TOE, other than those services necessary for the operation, administration and support of the TOE.

Identifier	Description
OE.NO_THRU_ TRAFFIC_ PROTECTION	The TOE does not provide any protection of traffic that traverses it. It is assumed that protection of this traffic will be covered by other security and assurance measures in the operational environment.
OE.TRUSTED_ADMIN	Security Administrators are trusted to follow and apply all guidance documentation in a trusted manner.
OE.UPDATES	The TOE firmware and software is updated by an Administrator on a regular basis in response to the release of product updates due to known vulnerabilities.
OE.ADMIN_CREDEN TIALS_SECURE	The Administrator's credentials (private key) used to access the TOE must be protected on any other platform on which they reside.
OE.RESIDUAL_INFO RMATION	The Security Administrator ensures that there is no unauthorized access possible for sensitive residual information (e.g. cryptographic keys, keying material, PINs, passwords etc.) on networking equipment when the equipment is discarded or removed from its operational environment.

# 5 Security Requirements

#### 5.1 Conventions

- This document uses the following font conventions to identify the operations defined by the CC:
  - a) **Assignment.** Indicated with italicized text.
  - b) **Refinement.** Indicated with bold text and strikethroughs.
  - c) Selection. Indicated with underlined text.
  - d) Assignment within a Selection: Indicated with italicized and underlined text.
  - e) **Iteration.** Indicated by adding a string starting with "/" (e.g. "FCS\_COP.1/Hash").
- Note: Operations performed within the Security Target are denoted within brackets []. Operations shown without brackets are reproduced from the NDcPP.

### **5.2** Extended Components Definition

18 Refer to Annex A: Extended Components Definition.

# 5.3 Functional Requirements

**Table 10: Summary of SFRs** 

Requirement	Title
FAU_GEN.1	Audit Data Generation
FAU_GEN.2	User Identity Association
FAU_STG_EXT.1	Protected Audit Event Storage
FCS_CKM.1	Cryptographic Key Generation
FCS_CKM.2	Cryptographic Key Establishment
FCS_CKM.4	Cryptographic Key Destruction
FCS_COP.1/DataEncryption	Cryptographic Operation (AES Data Encryption/Decryption)
FCS_COP.1/SigGen	Cryptographic Operation (Signature Generation and Verification)
FCS_COP.1/Hash	Cryptographic Operation (Hash Algorithm)
FCS_COP.1/KeyedHash	Cryptographic Operation (Keyed Hash Algorithm)
FCS_HTTPS_EXT.1	HTTPS Protocol
FCS_RBG_EXT.1	Random Bit Generation

Requirement	Title
FCS_SSHC_EXT.1	SSH Client Protocol
FCS_SSHS_EXT.1	SSH Server Protocol
FCS_TLSS_EXT.1	TLS Server Protocol
FIA_AFL.1	Authentication Failure Management
FIA_PMG_EXT.1	Password Management
FIA_UIA_EXT.1	User Identification and Authentication
FIA_UAU_EXT.2	Password-based Authentication Mechanism
FIA_X509_EXT.1/Rev	X.509 Certificate Validation
FIA_X509_EXT.2	X.509 Certificate Authentication
FIA_UAU.7	Protected Authentication Feedback
FIA_X509_EXT.3	X.509 Certificate Requests
FMT_MOF.1/ManualUpdate	Management of security functions behaviour
FMT_MOF.1/Functions	Management of security functions behaviour
FMT_MTD.1/CoreData	Management of TSF Data
FMT_MTD.1/CryptoKeys	Management of TSF Data
FMT_SMF.1	Specification of Management Functions
FMT_SMR.2	Restrictions on Security Roles
FPT_SKP_EXT.1	Protection of TSF Data (for reading of all pre-shared, symmetric and private keys)
FPT_APW_EXT.1	Protection of Administrator Passwords
FPT_TST_EXT.1	TSF testing
FPT_TUD_EXT.1	Extended: Trusted update
FPT_STM_EXT.1	Reliable Time Stamps
FTA_SSL_EXT.1	TSF-initiated Session Locking
FTA_SSL.3	TSF-initiated Termination
FTA_SSL.4	User-initiated Termination

Requirement	Title
FTA_TAB.1	Default TOE Access Banners
FTP_ITC.1	Inter-TSF trusted channel
FTP_TRP.1/Admin	Trusted Path

### 5.3.1 Security Audit (FAU)

#### FAU\_GEN.1 Audit Data Generation

FAU\_GEN.1.1

The TSF shall be able to generate an audit record of the following auditable events:

- a) Start-up and shutdown of the audit functions;
- b) All auditable events for the not specified level of audit;
- c) All administrative actions comprising:
  - Administrative login and logout (name of user account shall be logged if individual user accounts are required for Administrators).
  - Changes to TSF data related to configuration changes (in addition to the information that a change occurred it shall be logged what has been changed).
  - Generating/import of, changing, or deleting of cryptographic keys (in addition to the action itself a unique key name or key reference shall be logged).
  - Resetting passwords (name of related user account shall be logged).
  - o no other actions;
- d) Specifically defined auditable events listed in Table 2 Table 11.

**Table 11: Audit Events** 

Requirement	Auditable Events	Additional Audit Record Contents
FAU_GEN.1	None.	None.
FAU_GEN.2	None.	None.
FAU_STG_EXT.1	None.	None.
FCS_CKM.1	None.	None.
FCS_CKM.2	None.	None.
FCS_CKM.4	None.	None.

Requirement	Auditable Events	Additional Audit Record Contents
FCS_COP.1/DataEncryption	None.	None.
FCS_COP.1/SigGen	None.	None.
FCS_COP.1/Hash	None.	None.
FCS_COP.1/KeyedHash	None.	None.
FCS_HTTPS_EXT.1	Failure to establish a HTTPS Session.	Reason for failure
FCS_RBG_EXT.1	None.	None.
FCS_SSHC_EXT.1	Failure to establish an SSH session	Reason for failure
FCS_SSHS_EXT.1	Failure to establish a SSH Session	Reason for failure
FCS_TLSS_EXT.1	Failure to establish a TLS Session	Reason for failure
FIA_AFL.1	Unsuccessful login attempts limit is met or exceeded.	Origin of the attempt (e.g., IP address).
FIA_PMG_EXT.1	None.	None.
FIA_UIA_EXT.1	All use of identification and authentication mechanism.	Provided user identity, origin of the attempt (e.g., IP address).
FIA_UAU_EXT.2	All use of identification and authentication mechanism.	Origin of the attempt (e.g., IP address).
FIA_X509_EXT.1/Rev	Unsuccessful attempt to validate a certificate	Reason for failure of certificate validation
	Any addition, replacement or removal of trust anchors in the TOE's trust store	Identification of certificates added, replaced or removed as trust anchor in the TOE's trust store
FIA_X509_EXT.2	None.	None.
FIA_UAU.7	None.	None.
FIA_X509_EXT.3	None.	None.
FMT_MOF.1/ManualUpdate	Any attempt to initiate a manual update	None.

Requirement	Auditable Events	Additional Audit Record Contents
FMT_MOF.1/Functions	None	None.
FMT_MTD.1/CoreData	None.	None.
FMT_MTD.1/CryptoKeys	None.	None.
FMT_SMF.1	All management activities of TSF data.	None.
FMT_SMR.2	None.	None.
FPT_SKP_EXT.1	None.	None.
FPT_APW_EXT.1	None.	None.
FPT_TST_EXT.1	None.	None.
FPT_TUD_EXT.1	Initiation of update; result of the update attempt (success or failure)	None.
FPT_STM_EXT.1	Discontinuous changes to time – either Administrator actuated or changed via an automated process. (Note that no continuous changes to time need to be logged. See also application note on FPT_STM_EXT.1)	For discontinuous changes to time: The old and new values for the time. Origin of the attempt to change time for success and failure (e.g., IP address).
FTA_SSL_EXT.1	The termination of a local session by the session locking mechanism.	None.
FTA_SSL.3	The termination of a remote session by the session locking mechanism.	None.
FTA_SSL.4	The termination of an interactive session.	None.
FTA_TAB.1	None.	None.
FTP_ITC.1	Initiation of the trusted channel. Termination of the trusted channel. Failure of the trusted channel functions.	Identification of the initiator and target of failed trusted channels establishment attempt.
FTP_TRP.1/Admin	Initiation of the trusted path. Termination of the trusted	None.

Requirement	Auditable Events	Additional Audit Record Contents
	path. Failure of the trusted path functions.	

#### FAU\_GEN.1.2

The TSF shall record within each audit record at least the following information:

- Date and time of the event, type of event, subject identity, and the outcome (success or failure) of the event; and
- b) For each audit event type, based on the auditable event definitions of the functional components included in the cPP/ST, information specified in column three of Table 2 Table 11.

#### FAU\_GEN.2 User Identity Association

FAU\_GEN.2.1

For audit events resulting from actions of identified users, the TSF shall be able to associate each auditable event with the identity of the user that caused the event.

#### FAU\_STG\_EXT.1 Protected Audit Event Storage

FAU\_STG\_EXT.1.1

The TSF shall be able to transmit the generated audit data to an external IT entity using a trusted channel according to FTP\_ITC.1.

FAU STG EXT.1.2

The TSF shall be able to store generated audit data on the TOE itself.

- TOE shall consist of a single standalone component that stores audit data locally]
- FAU\_STG\_EXT.1.3 The TSF shall [[drop local audit data]]] when the local storage space for audit data is full.

#### 5.3.2 Cryptographic Support (FCS)

#### FCS CKM.1 Cryptographic Key Generation

FCS CKM.1.1

The TSF shall generate **asymmetric** cryptographic keys in accordance with a specified cryptographic key generation algorithm: [

 RSA schemes using cryptographic key sizes of 2048-bit or greater that meet the following: FIPS PUB 186-4, "Digital Signature Standard (DSS)", Appendix B.3;

]and specified cryptographic key sizes [assignment: cryptographic key sizes] that meet the following: [assignment: list of standards].

#### FCS\_CKM.2 Cryptographic Key Establishment

FCS\_CKM.2.1

The TSF shall **perform** cryptographic **key establishment** in accordance with a specified cryptographic key **establishment** method: [

> RSA-based key establishment schemes that meet the following: RSAES-PKCS1-v1 5 as specified in Section 7.2 of RFC 8017, "Public-Key Cryptography Standards (PKCS) #1: RSA Cryptography Specifications Version 2.1

> Key establishment scheme using Diffie-Hellman group 14 that meets the following: RFC 3526, Section 3;

1 that meets the following: [assignment: list of standards].

#### FCS CKM.4 Cryptographic Key Destruction

FCS CKM.4.1

The TSF shall destroy cryptographic keys in accordance with a specified cryptographic key destruction method [

- For plaintext keys in volatile storage, the destruction shall be executed by a [single overwrite consisting of [zeroes]];
- For plaintext keys in non-volatile storage, the destruction shall be executed by the invocation of an interface provided by a part of the TSF that [
  - logically addresses the storage location of the key and performs a [single overwrite consisting of [zeroes];

] that meets the following: *No Standard*.

#### FCS COP.1/DataEncryption **Cryptographic Operation (AES Data Encryption/Decryption)**

FCS COP.1.1/DataEncryption The TSF shall perform encryption/decryption in accordance with a specified cryptographic algorithm AES used in [CBC] mode and cryptographic key sizes [128 bits, 256 bits] that meet the following: AES as specified in ISO 18033-3, [CBC as specified in ISO 10116].

#### FCS\_COP.1/SigGen Cryptographic Operation (Signature Generation and Verification)

FCS COP.1.1/SigGen The TSF shall perform cryptographic signature services (generation and verification) in accordance with a specified cryptographic algorithm [

> RSA Digital Signature Algorithm and cryptographic key sizes (modulus) [2048 bits or greater]

1 that meet the following: [

For RSA schemes: FIPS PUB 186-4, "Digital Signature Standard (DSS)", Section 5.5, using PKCS #1 v2.1 Signature Schemes RSASSA-PSS and/or RSASSA-PKCS1v1 5; ISO/IEC 9796-2, Digital signature scheme 2 or Digital Signature scheme 3]

#### FCS COP.1/Hash Cryptographic Operation (Hash Algorithm)

FCS COP.1.1/Hash

The TSF shall perform *cryptographic hashing services* in accordance with a specified cryptographic algorithm [SHA-1, SHA-256] and cryptographic key sizes [assignment: cryptographic key sizes] and

message digest sizes [160, 256] bits that meet the following: ISO/IEC 10118-3:2004.

#### FCS\_COP.1/KeyedHash Cryptographic Operation (Keyed Hash Algorithm)

FCS\_COP.1.1/KeyedHash The TSF shall perform *keyed-hash message authentication* in accordance with a specified cryptographic algorithm [HMAC-SHA-256] and cryptographic key sizes [256] and message digest sizes [256] bits that meet the following: ISO/IEC 9797-2:2011, Section 7 "MAC Algorithm 2".

#### FCS\_HTTPS\_EXT.1 HTTPS Protocol

- FCS\_HTTPS\_EXT.1.1 The TSF shall implement the HTTPS protocol that complies with RFC 2818.
- FCS\_HTTPS\_EXT.1.2 The TSF shall implement HTTPS using TLS.
- FCS\_HTTPS\_EXT.1.3 If a peer certificate is presented, the TSF shall [not require client authentication] if the peer certificate is deemed invalid.

#### FCS RBG EXT.1 Random Bit Generation

- FCS\_RBG\_EXT.1.1 The TSF shall perform all deterministic random bit generation services in accordance with ISO/IEC 18031:2011 using [CTR\_DRBG(AES)].
- FCS\_RBG\_EXT.1.2 The deterministic RBG shall be seeded by at least one entropy source that accumulates entropy from [[one] software based noise source] with a minimum of [256 bits] of entropy at least equal to the greatest security strength, according to ISO/IEC 18031:2011 Table C.1 "Security Strength Table for Hash Functions", of the keys and hashes that it will generate.

#### FCS SSHC EXT.1 SSH Client Protocol

- FCS\_SSHC\_EXT.1.1 The TSF shall implement the SSH protocol that complies with RFC(s) [4251, 4252, 4253, 4254, 6668].
- FCS\_SSHC\_EXT.1.2 The TSF shall ensure that the SSH protocol implementation supports the following authentication methods as described in RFC 4252: public keybased, [no other method].
- FCS\_SSHC\_EXT.1.3 The TSF shall ensure that, as described in RFC 4253, packets greater than [256 kilo]bytes in an SSH transport connection are dropped.
- FCS\_SSHC\_EXT.1.4 The TSF shall ensure that the SSH transport implementation uses the following encryption algorithms and rejects all other encryption algorithms: [aes128-cbc, aes256-cbc].
- FCS\_SSHC\_EXT.1.5 The TSF shall ensure that the SSH public-key based authentication implementation uses [ssh-rsa] and [no other public key algorithms] as its public key algorithm(s) and rejects all other public key algorithms.

FCS SSHC EXT.1.6 The TSF shall ensure that the SSH transport implementation uses [hmac-sha2-256] and [no other MAC algorithms] as its data integrity MAC algorithm(s) and rejects all other MAC algorithm(s). FCS\_SSHC\_EXT.1.7 The TSF shall ensure that [diffie-hellman-group14-sha1] and [no other methods] are the only allowed key exchange methods used for the SSH protocol. The TSF shall ensure that within SSH connections the same session FCS SSHC EXT.1.8 keys are used for a threshold of no longer than one hour, and no more than one gigabyte of transmitted data. After either of the thresholds are reached a rekey needs to be performed. FCS\_SSHC\_EXT.1.9 The TSF shall ensure that the SSH client authenticates the identity of the SSH server using a local database associating each host name with its corresponding public key and [no other methods] as described in RFC 4251 section 4.1. The above element is altered by TD0453. Application Note: **SSH Server Protocol** FCS\_SSHS\_EXT.1 FCS SSHS EXT.1.1 The TSF shall implement the SSH protocol that complies with RFCs [4251, 4252, 4253, 4254, 6668]. FCS SSHS EXT.1.2 The TSF shall ensure that the SSH protocol implementation supports the following authentication methods as described in RFC 4252: public keybased, password based. The TSF shall ensure that, as described in RFC 4253, packets greater FCS SSHS EXT.1.3 than [256 kilo] bytes in an SSH transport connection are dropped. FCS SSHS EXT.1.4 The TSF shall ensure that the SSH transport implementation uses the following encryption algorithms and rejects all other encryption algorithms: [aes128-cbc, aes256-cbc]. FCS\_SSHS\_EXT.1.5 The TSF shall ensure that the SSH public-key based authentication implementation uses [ssh-rsa] and [no other public key algorithms] as its public key algorithm(s) and rejects all other public key algorithms. FCS SSHS EXT.1.6 The TSF shall ensure that the SSH transport implementation uses [hmac-sha2-256] and [no other MAC algorithms] as its MAC algorithm(s) and rejects all other MAC algorithm(s). FCS\_SSHS\_EXT.1.7 The TSF shall ensure that [diffie-hellman-group14-sha1] and [no other] methods] are the only allowed key exchange methods used for the SSH protocol. The TSF shall ensure that within SSH connections the same session FCS\_SSHS\_EXT.1.8 keys are used for a threshold of no longer than one hour, and no more

than one gigabyte of transmitted data. After either of the thresholds are

reached a rekey needs to be performed.

#### FCS TLSS EXT.1 TLS Server Protocol

FCS\_TLSS\_EXT.1.1 The TSF shall implement [TLS 1.2 (RFC 5246)] and reject all other TLS and SSL versions. The TLS implementation will support the following ciphersuites:[

- TLS RSA WITH AES 128 CBC SHA256 as defined in RFC 5246
- TLS\_RSA\_WITH\_AES\_256\_CBC\_SHA256 as defined in RFC 5246
   ].
- FCS\_TLSS\_EXT.1.2 The TSF shall deny connections from clients requesting SSL 2.0, SSL 3.0, TLS 1.0 and [1.1].
- FCS\_TLSS\_EXT.1.3 The TSF shall [perform RSA key establishment with key size [2048 bits];].

#### 5.3.3 Identification and Authentication (FIA)

#### FIA\_AFL.1 Authentication Failure Management

FIA\_AFL.1.1 The TSF shall detect when <u>an Administrator configurable positive integer</u>

within [1-5] unsuccessful authentication attempts occur related to Administrators attempting to authenticate remotely using a password.

FIA\_AFL.1.2 When the defined number of unsuccessful authentication attempts has

been met, the TSF shall [prevent the offending remote Administrator from successfully authenticating until [account unlock by command or local login of affected account] is taken by a local Administrator; prevent the offending Administrator from successfully establishing remote session using any authentication method that involves a password until

an Administrator defined time period has elapsed].

Application Note: The above SFR is altered by TD0408.

Application Note: The TOE implements both an unlock mechanism and a time period.

#### FIA PMG EXT.1 Password Management

FIA\_PMG\_EXT.1.1 The TSF shall provide the following password management capabilities for administrative passwords:

- b) Minimum password length shall be configurable to between [9] and [15] characters.

Application Note: The TOE minimum password lengths are 9 and 15.

#### FIA UIA EXT.1 User Identification and Authentication

FIA\_UIA\_EXT.1.1 The TSF shall allow the following actions prior to requiring the non-TOE entity to initiate the identification and authentication process:

Display the warning banner in accordance with FTA TAB.1;

[[Initiate the MDS local console password reset service]]

FIA\_UIA\_EXT.1.2 The TSF shall require each administrative user to be successfully

identified and authenticated before allowing any other TSF-mediated

actions on behalf of that administrative user.

FIA UAU EXT.2 Password-based Authentication Mechanism

FIA\_UAU\_EXT.2.1 The TSF shall provide a local [password-based] authentication

mechanism to perform local administrative user authentication.

Application Note: The above SFR is altered by TD0408.

FIA\_UAU.7 Protected Authentication Feedback

FIA UAU.7.1 The TSF shall provide only obscured feedback to the administrative user

while the authentication is in progress at the local console.

FIA\_X509\_EXT.1/Rev X.509 Certificate Validation

FIA X509 EXT.1.1/Rev The TSF shall validate certificates in accordance with the following rules:

- RFC 5280 certificate validation and certification path validation supporting a minimum path length of three certificates.
- The certification path must terminate with a trusted CA certificate designated as a trust anchor.
- The TSF shall validate a certification path by ensuring that all CA certificates in the certification path contain the presence of the basicConstraints extension and that the CA flag is set to TRUE.
- The TSF shall validate the revocation status of the certificate using [a <u>Certificate Revocation List (CRL) as specified in RFC 5280 Section</u> <u>6.3</u>]
- The TSF shall validate the extendedKeyUsage field according to the following rules:
  - Certificates used for trusted updates and executable code integrity verification shall have the Code Signing purpose (idkp 3 with OID 1.3.6.1.5.5.7.3.3) in the extendedKeyUsage field.
  - Server certificates presented for TLS shall have the Server Authentication purpose (id-kp 1 with OID 1.3.6.1.5.5.7.3.1) in the extendedKeyUsage field.
  - Client certificates presented for TLS shall have the Client Authentication purpose (id-kp 2 with OID 1.3.6.1.5.5.7.3.2) in the extendedKeyUsage field.
  - OCSP certificates presented for OCSP responses shall have the OCSP Signing purpose (id-kp 9 with OID 1.3.6.1.5.5.7.3.9) in the extendedKeyUsage field.

FIA\_X509\_EXT.1.2/Rev The TSF shall only treat a certificate as a CA certificate if the basicConstraints extension is present and the CA flag is set to TRUE.

#### FIA\_X509\_EXT.2 X.509 Certificate Authentication

- FIA\_X509\_EXT.2.1 The TSF shall use X.509v3 certificates as defined by RFC 5280 to support authentication for [HTTPS], and [no additional uses].
- FIA\_X509\_EXT.2.2 When the TSF cannot establish a connection to determine the validity of a certificate, the TSF shall [not accept the certificate].

#### FIA X509 EXT.3 X.509 Certificate Requests

- FIA\_X509\_EXT.3.1 The TSF shall generate a Certificate Request Message as specified by RFC 2986 and be able to provide the following information in the request: public key and [Common Name, Organization, Organizational Unit, Country].
- FIA\_X509\_EXT.3.2 The TSF shall validate the chain of certificates from the Root CA upon receiving the CA Certificate Response.

#### 5.3.4 Security Management (FMT)

#### FMT\_MOF.1/ManualUpdate Management of security functions behaviour

FMT\_MOF.1.1/ManualUpdate The TSF shall restrict the ability to <u>enable</u> the functions to perform manual updates to Security Administrators.

#### FMT\_MOF.1/Functions Management of security functions behaviour

FMT\_MOF.1.1/Functions The TSF shall restrict the ability to [modify the behaviour of] the functions [transmission of audit data to an external IT entity] to Security Administrators.

#### FMT MTD.1/CoreData Management of TSF Data

FMT\_MTD.1.1/CoreData The TSF shall restrict the ability to <u>manage</u> the TSF data to Security Administrators.

#### FMT MTD.1/CryptoKeys Management of TSF data

FMT\_MTD.1.1/CryptoKeys The TSF shall restrict the ability to <u>manage</u> the <u>cryptographic</u> keys to Security Administrators.

#### FMT SMF.1 Specification of Management Functions

- FMT\_SMF.1.1 The TSF shall be capable of performing the following management functions:
  - Ability to administer the TOE locally and remotely;

- Ability to configure the access banner;
- Ability to configure the session inactivity time before session termination or locking;
- Ability to update the TOE, and to verify the updates using [hash comparison] capability prior to installing those updates;
- Ability to configure the authentication failure parameters for FIA AFL.1;
- [
- o Ability to configure audit behaviour;
- Ability to manage the cryptographic keys;
- Ability to set the time which is used for time-stamps;
- Ability to manage the TOE's trust store and designate X509.v3 certificates as trust anchors;
- Ability to import X.509v3 certificates to the TOE's trust store;]

#### FMT\_SMR.2 Restrictions on Security Roles

FMT\_SMR.2.1 The TSF shall maintain the roles:

• Security Administrator.

FMT\_SMR.2.2 The TSF shall be able to associate users with roles.

FMT\_SMR.2.3 The TSF shall ensure that the conditions

- The Security Administrator role shall be able to administer the TOE locally;
- The Security Administrator role shall be able to administer the TOE remotely

are satisfied.

### 5.3.5 Protection of the TSF (FPT)

# FPT\_SKP\_EXT.1 Protection of TSF Data (for reading of all pre-shared, symmetric and private keys)

FPT\_SKP\_EXT.1.1 The TSF shall prevent reading of all pre-shared keys, symmetric keys, and private keys.

#### FPT\_APW\_EXT.1 Protection of Administrator Passwords

FPT\_APW\_EXT.1.1 The TSF shall store passwords in non-plaintext form.

FPT\_APW\_EXT.1.2 The TSF shall prevent the reading of plaintext passwords.

#### FPT\_TST\_EXT.1 TSF testing

FPT\_TST\_EXT.1.1 The TSF shall run a suite of the following self-tests [during initial start-up (on power on)] to demonstrate the correct operation of the TSF: [

- Software integrity tests
- Process monitoring
- Cryptographic algorithm tests].

#### FPT\_TUD\_EXT.1 Trusted update

FPT\_TUD\_EXT.1.1 The TSF shall provide *Security Administrators* the ability to query the currently executing version of the TOE firmware/software and [the most recently installed version of the TOE firmware/software].

FPT\_TUD\_EXT.1.2 The TSF shall provide Security Administrators the ability to manually initiate updates to TOE firmware/software and [no other update mechanism].

FPT\_TUD\_EXT.1.3 The TSF shall provide means to authenticate firmware/software updates to the TOE using a [published hash] prior to installing those updates.

#### FPT\_STM\_EXT.1 Reliable Time Stamps

FPT\_STM\_EXT.1.1 The TSF shall be able to provide reliable time stamps for its own use.

FPT\_STM\_EXT.1.2 The TSF shall [allow the Security Administrator to set the time].

#### 5.3.6 TOE Access (FTA)

#### FTA SSL EXT.1 TSF-initiated Session Locking

FTA SSL EXT.1.1 The TSF shall, for local interactive sessions, [

terminate the session]

after a Security Administrator-specified time period of inactivity.

#### FTA SSL.3 TSF-initiated Termination

FTA\_SSL.3.1 The TSF shall terminate **a remote** interactive session after a *Security Administrator-configurable time interval of session inactivity.* 

#### FTA SSL.4 User-initiated Termination

FTA\_SSL.4.1 Refinement: The TSF shall allow **Administrator**-initiated termination of the **Administrator**'s own interactive session.

#### FTA TAB.1 Default TOE Access Banners

FTA\_TAB.1.1 Before establishing an administrative user session the TSF shall display a Security Administrator-specified advisory notice and consent warning message regarding use of the TOE.

#### 5.3.7 Trusted path/channels (FTP)

#### FTP ITC.1 Inter-TSF trusted channel

FTP ITC.1.1 The TSF shall be capable of using [SSH] to provide a trusted

communication channel between itself and authorized IT entities supporting the following capabilities: audit server, [no other

<u>capabilities</u>] that is logically distinct from other communication channels and provides assured identification of its end points and protection of the channel data from **disclosure and detection of modification of the** 

channel data.

FTP\_ITC.1.2 The TSF shall permit the TSF or the authorized IT entities to initiate

communication via the trusted channel.

FTP\_ITC.1.3 The TSF shall initiate communication via the trusted channel for [syslog].

#### FTP\_TRP.1 /Admin Trusted Path

FTP TRP.1.1/Admin The TSF shall be capable of using [SSH, HTTPS] to provide a

communication path between itself and authorized remote

**Administrators** that is logically distinct from other communication paths and provides assured identification of its end points and protection of the communicated data from <u>disclosure and provides detection of</u>

modification of the channel data.

FTP TRP.1.2 /Admin The TSF shall permit remote **Administrators** to initiate communication

via the trusted path.

FTP\_TRP.1.3 /Admin The TSF shall require the use of the trusted path for initial Administrator

authentication and all remote administration actions.

# 5.4 Assurance Requirements

The TOE security assurance requirements are summarized in Table 12.

**Table 12: Assurance Requirements** 

Assurance Class	Components	Description	
Security Target Evaluation	ASE_CCL.1	Conformance Claims	
	ASE_ECD.1	Extended Components Definition	
	ASE_INT.1	ST Introduction	
	ASE_OBJ.1	Security Objectives for the operational environment	
	ASE_REQ.1	Stated Security Requirements	
	ASE_SPD.1	Security Problem Definition	
	ASE_TSS.1	TOE Summary Specification	
Development	ADV_FSP.1	Basic Functional Specification	
Guidance Documents	AGD_OPE.1	Operational User Guidance	
	AGD_PRE.1	Preparative User Guidance	
Life Cycle Support	ALC_CMC.1	Labelling of the TOE	
	ALC_CMS.1	TOE CM Coverage	
Tests	ATE_IND.1	Independent Testing - conformance	
Vulnerability Assessment	AVA_VAN.1	Vulnerability Analysis	

- In accordance with section 7.1 of the NDcPP, the following refinement is made to ASE:
  - a) ASE\_TSS.1.1C Refinement: The TOE summary specification shall describe how the TOE meets each SFR. In the case of entropy analysis, the TSS is used in conjunction with required supplementary information on Entropy.

# 6 TOE Summary Specification

The following describes how the TOE fulfills each SFR included in section 5.3.

#### 6.1 Security Audit

#### 6.1.1 FAU GEN.1

- The TOE generates the audit records specified in Table 11.
- The following information is logged as a result of the Security Administrator generating/importing or deleting cryptographic keys:
  - a) Generate CSR. Action and key reference.
  - b) **Install Certificate.** Action and key reference.

#### 6.1.2 FAU GEN.2

The TOE includes the user identity in audit events resulting from actions of identified users.

#### 6.1.3 **FAU\_STG\_EXT.1**

- The Security Administrator can configure the TOE to send logs to a Syslog server. Log events are sent in real-time. Logs are sent via SSH.
- The TOE local logs include:
  - a) CLI logs:
    - i) nginx 5 10MB rotating log files
    - ii) sshd 2 1MB rotating log files
    - iii) certification 5 5MB rotating log files
    - iv) ssh\_client 2 1MB rotating log files
  - b) Web UI logs (System Log and Admin Event Log) no size limit.
- When the local storage space for audit data is full; the TOE drops local audit data.
- Only authorized administrators may view audit records and no capability to modify the audit records is provided. An administrator may delete audit logs.

### 6.2 Cryptographic Support

#### 6.2.1 FCS CKM.1

- 29 The TOE supports key generation for the following asymmetric schemes:
  - a) RSA 2048-bit. Used in TLS RSA authentication.

#### 6.2.2 FCS\_CKM.2

- The TOE supports the following key establishment schemes:
  - a) RSA-based schemes. Used in TLS ciphersuites with RSA key exchange.
     TOE is both sender and receiver.
  - b) **DH group 14.** Used in SSH key exchange.

#### 6.2.3 FCS CKM.4

Cryptographic keys and their related destruction method are identified in Table 14.

#### 6.2.4 FCS\_COP.1/DataEncryption

- The TOE provides symmetric encryption and decryption capabilities using 128 and 256 bit AES in CBC mode for TLS and SSH.
- The relevant NIST CAVP certificate numbers are listed Table 4.

#### 6.2.5 FCS COP.1/SigGen

- The TOE provides cryptographic signature generation and verification services using:
  - a) RSA Signature Algorithm with key size of 2048 bit,
- 35 These RSA signature verification services are used in the TLS and SSH protocols.
- The relevant NIST CAVP certificate numbers are listed in Table 4.

#### 6.2.6 FCS\_COP.1/Hash

- The TOE provides cryptographic hashing services using SHA-1 and SHA-256.
- SHS is implemented in the following parts of the TSF:
  - a) TLS;
  - b) SSH;
  - c) Hashing of passwords in non-volatile storage.
- The relevant NIST CAVP certificate numbers are listed in Table 4.

#### 6.2.7 FCS\_COP.1/KeyedHash

- The TOE provides keyed-hashing message authentication services using HMAC-HMAC-SHA-256.
- 41 HMAC is implemented in the following protocols: TLS and SSH.
- The characteristics of the HMACs used in the TOE are given in Table 13.

**Table 13: HMAC Characteristics** 

Algorithm	Block Size	Key Size	Digest Size
HMAC-SHA-256	512 bits	256 bits	256 bits

The relevant NIST CAVP certificate numbers are listed in Table 4.

#### 6.2.8 FCS HTTPS EXT.1

- The web GUI interface is accessed via an HTTPS connection. The TOE does not use HTTPS in a client capacity. The TOE's HTTPS protocol complies with RFC 2818.
- RFC 2818 specifies HTTP over TLS. The majority of RFC 2818 is spent on discussing practices for validating endpoint identities and how connections must be setup and torn down. The TOE web GUI operates on an explicit port designed to natively speak TLS: it does not attempt STARTTLS or similar multi-protocol

negotiation which is described in section 2.3 of RFC 2818. The web server attempts to send closure Alerts prior to closing a connection in accordance with section 2.2.2 of RFC 2818.

#### 6.2.9 FCS RBG EXT.1

The TOE contains a CTR\_DRBG that is seeded from the Linux software entropy source. Entropy from the noise source is extracted, conditioned and used to seed the DRBG with 256 bits of entropy.

47 Additional detail is provided the proprietary Entropy Description.

#### 6.2.10 FCS\_SSHC\_EXT.1

- The TOE implements an SSH client that is used to secure log messages sent to Syslog. The SSH client has the following characteristics:
  - a) Supports ssh-rsa public key authentication.
  - b) Packets greater than 256KB in an SSH transport connection are detected and dropped.
  - c) The transport implementation uses aes128-cbc or aes256-cbc for encryption and rejects all other encryption algorithms.
  - d) The transport implementation uses hmac-sha2-256 as its data integrity MAC algorithm and rejects all other MAC algorithms.
  - e) Supports diffie-hellman-group14-sha1 for key exchange. No other methods are supported.
  - f) The same session keys are used for a threshold of no longer than one hour, and no more than one gigabyte of transmitted data (both thresholds are checked). After either of the thresholds is reached a rekey is performed.

#### 6.2.11 FCS SSHS EXT.1

- The TOE implements an SSH server that is used for the remote CLI trusted path. The SSH server has the following characteristics:
  - a) Supports ssh-rsa public key and password-based authentication.
  - b) Packets greater than 256KB in an SSH transport connection are detected and dropped.
  - c) The transport implementation uses aes128-cbc or aes256-cbc for encryption and rejects all other encryption algorithms.
  - d) The transport implementation uses hmac-sha2-256 as its data integrity MAC algorithm and rejects all other MAC algorithms.
  - e) Supports diffie-hellman-group14-sha1 for key exchange. No other methods are supported.
  - f) The same session keys are used for a threshold of no longer than one hour, and no more than one gigabyte of transmitted data (both thresholds are checked). After either of the thresholds is reached a rekey is performed.

#### 6.2.12 FCS\_TLSS\_EXT.1

The TOE operates as a TLS server for the web GUI trusted path.

The server only allows TLS protocol versions 1.2 (rejecting any other protocol version) and is restricted to the following ciphersuites, which are not user-configurable:

- a) TLS RSA WITH AES 128 CBC SHA256 as defined in RFC 5246
- b) TLS\_RSA\_WITH\_AES\_256\_CBC\_ SHA256 as defined in RFC 5246
- The TOE supports the following key agreement parameters:
  - a) RSA key establishment with key size 2048 bits.

#### 6.3 Identification and Authentication

#### 6.3.1 FIA\_PMG\_EXT.1

- The TOE supports the local definition of users with corresponding passwords. The passwords can be composed of any combination of upper and lower case letters, numbers and a defined set of special characters.
- The minimum password length is settable by the Administrator.

#### 6.3.2 FIA\_UIA\_EXT.1

- Administrative access to the TOE is facilitated through one of several interfaces:
  - a) Directly connecting to the TOE appliance via console for CLI
  - b) Remotely connecting to the TOE CLI via SSH
  - c) Remotely connecting to the TOE Web GUI via HTTPS
- No administrative access is permitted until an administrator is successfully identified and authenticated.
- 57 The TOE warning banner is displayed prior to authentication.
- The MDS provides a challenge-response password reset mechanism at the local console which may be accessed by entering a username with no password. AhnLab technical support must be contacted to utilise this mechanism.

#### 6.3.3 FIA\_UAU\_EXT.2

- Regardless of the interface at which the administrator interacts, the TOE prompts the user for a credential. Only after the administrative user presents the correct authentication credentials will they be granted access to the TOE administrative functionality. No TOE administrative access is permitted until an administrator is successfully identified and authenticated.
- The process for authentication is the same for administrative access whether administration is occurring via direct connection or remotely. At initial login, the administrative user is prompted to provide a username. After the user provides the username, the user is prompted to provide the administrative credential associated with the user account (e.g. password or SSH public/private key response). The TOE then either grants administrative access (if the combination of username and credential is correct) or indicates that the login was unsuccessful. The TOE does not provide a reason for failure in the cases of a login failure.

#### 6.3.4 FIA\_UAU.7

The TOE obscures passwords entered at the CLI.

#### 6.3.5 FIA AFL.1

The TOE is capable of tracking authentication failures of remote administrators.

When a user account has sequentially failed authentication the configured number of times, the account will be locked. Accounts may be unlocked in the following ways:

- a) A Security Administrator defined time period expires;
- b) A Security Administrator unlocks the account via the CLI; or
- c) The affected user logs in at the local console.
- The administrator can configure the maximum number of failed attempts using the Web GUI.
- The local console does not implement the lockout mechanism.

#### 6.3.6 FIA X509 EXT.1/Rev & FIA X509 EXT.2

- The TOE performs X.509 certificate validation when certificates are loaded into the TOE, such as when importing CA certificates, certificate responses and device-level certificates (such as the web server certificate presented by the TOE HTTPS web GUI).
- In all scenarios, certificates are checked for several validation characteristics:
  - a) If the certificate 'notAfter' date is in the past, then this is an expired certificate which is considered invalid;
  - b) The certificate chain must terminate with a trusted CA certificate;
  - Server certificates consumed by the TOE TLS client must have a 'serverAuthentication' extendedKeyUsage purpose;
- A trusted CA certificate is defined as any certificate loaded into the TOE trust store that has, at a minimum, a basicConstraints extension with the CA flag set to TRUE.
- 69 Certificate revocation checking is performed using a CRL.
- As X.509 certificates are not used for trusted updates, firmware integrity self-tests or client authentication, the code-signing and clientAuthentication purpose is not checked in the extendedKeyUsage for related certificates.
- The TOE has a trust store where root CA and intermediate CA certificates can be stored. The trust store is not cached: if a certificate is deleted, it is immediately untrusted. If a certificate is added to the trust store, it is immediately trusted for its given scope.
- The X.509 certificates for each of the given scenarios are validated using the certificate path validation algorithm defined in RFC 5280, which can be summarized as follows:
  - a) The public key algorithm and parameters are checked
  - b) The current date/time is checked against the validity period revocation status is checked
  - c) Issuer name of X matches the subject name of X+1
  - d) Name constraints are checked
  - e) Policy OIDs are checked
  - f) Policy constraints are checked; issuers are ensured to have CA signing bits
  - g) Path length is checked

- h) Critical extensions are processed
- If, during the entire trust chain verification activity, any certificate under review fails a verification check, then the entire trust chain is deemed untrusted and the TLS connection is terminated.

As part of the verification process, CRL is used to determine whether the certificate is revoked or not. If the CRL cannot be obtained, then the TOE will choose to not accept the certificate in this case.

## 6.3.7 FIA\_X509\_EXT.3

- The TOE can generate Certificate Signing Requests (CSR) with 2048-bit RSA keys for the web server certificates. The CSR may contain:
  - a) Common Name
  - b) Organization
  - c) Organizational Unit
  - d) Country

# 6.4 Security Management

## 6.4.1 FMT\_MOF.1/ManualUpdate

76 The TOE restricts the ability to perform software updates to Security Administrators.

## 6.4.2 FMT\_MOF.1/Functions

The TOE restricts the ability to modify (enable/disable) transmission of audit records to an external audit server to Security Administrators.

## 6.4.3 FMT\_MTD.1/CoreData

The TOE restricts the ability to manage TSF data to Security Administrators.

## 6.4.4 FMT\_MTD.1/CryptoKeys

79 The TOE restricts the ability to manage cryptographic keys to Security Administrators.

## 6.4.5 FMT\_SMF.1

The TOE may be managed via Web GUI or CLI. The specific management capabilities include:

- Ability to administer the TOE locally and remotely
- b) Ability to configure the access banner (via Web GUI)
- Ability to configure the session inactivity time before session termination or locking (via Web GUI)
- d) Ability to update the TOE and to verify the updates (via Web GUI)
- e) Ability to configure the authentication failure parameters (via Web GUI)
- f) Ability to configure audit behavior (enable/disable remote logging via Web GUI)

g) Ability to manage the cryptographic keys, including import and management of X.509v3 certificates (via Web GUI)

h) Ability to set the time which is used for time-stamps (via Web GUI)

## 6.4.6 FMT SMR.2

- The TOE implements role-based access control based on pre-defined roles that are assigned when creating a user.
- All TOE users are administrative users who may be assigned the following user roles:
  - a) General Admin. Administrator with read-only privileges to access the administrative interfaces.
  - b) **Super Admin.** Administrator with full privileges to access and manage the entire system (the 'Security Administrator').
  - c) **Policy Admin.** Administrator with restricted privileges to access to some menus and run commands related to malware policies.

## 6.5 Protection of the TSF

## 6.5.1 FPT\_SKP\_EXT.1

Keys are protected as described in Table 14. In all cases, plaintext keys cannot be viewed through an interface designed specifically for that purpose.

Key	Generation/ Algorithm	Storage	Zeroization
TLS Server Private Key	RSA (2048)	Persistent – plaintext – ACL protected	Single overwrite with 0s
DH Parameters for TLS	DH (2048)	RAM - plaintext	Single overwrite with 0s at end of session.
Encryption keys for TLS	AES-128 AES-256	RAM - plaintext	Single overwrite with 0s at end of session.
SSH Server Key	RSA (2048)	Persistent – plaintext – ACL protected	Single overwrite with 0s
Encryption keys for SSH	AES-128 AES-256	RAM - plaintext	Single direct overwrite with 0s at end of session / re-key.

**Table 14: Private Keys** 

## 6.5.2 FPT\_APW\_EXT.1

Passwords are protected as describe in Table 15. In all cases plaintext passwords cannot be viewed through an interface designed specifically for that purpose.

Table 15: Passwords

Key/Password	Generation/ Algorithm	Storage
Locally stored administrator passwords	User generated	Persistent – SHA-256 hash

## 6.5.3 FPT TST EXT.1

- The TOE includes a number of built in self-tests that are run during start-up and periodically during normal operation to determine whether the TOE is operating properly. The built-in self-tests include basic process watching (not memory), software checksum tests, and cryptographic module self-tests. The TOE reboots and logs any failures, when an error is encountered.
- The TOE's startup process: process\_manager, is responsible for bringing up all relevant MDS processes; and provides basic process watching (that is, each process is started as expected). The TOE will automatically attempt to re-start any failed process at a one second interval.
- All binaries include an embedded integrity verification SHA2 checksum that is verified by the Linux daemon crontab at startup and periodically at 1 hour intervals. The administrator can manually execute the software checksum test for the Analyzer, Data Viewer, and Host Controller TOE components using the check\_integrity and integrity check commands.
- The TOE includes CAVP certified OpenSSL binaries which are included in the selftesting to ensure the correct operation of cryptographic functions. If any of the checks fail, when the TOE reboots manually, the binaries are replaced automatically with backed-up TOE recovery configuration files. In addition, a description of the self-test failure is logged and available for Administrators to review.

## 6.5.4 FPT TUD EXT.1

- The TOE provides graphical user interfaces for administrators to update the TOE, and to query both the currently executing software version of the TOE as well as the most recently installed software version of the TOE.
- Customers are notified by email when a firmware update is available. The TOE update file (which has been hashed using SHA-256) and the file containing the hash value are delivered to the end user. In Korea, both files are hand delivered to the end user by an AhnLab representative. Outside of Korea, the files are downloaded from the AhnLab File Support System (via HTTPS/SSL) by a local partner who then hand delivers them to the end user.
- The authorized administrator logs onto the TOE, identifies the location of the two files and then selects to update the TOE. If the authorized administrator does not elect to update the TOE at this time, the most recently installed software version will not replace the currently executing TOE version until the TOE is rebooted. Prior to the update, the TOE compares the hash of the candidate update with the hash file. If the two do not agree, the TOE refuses the update, otherwise the update is performed.

### 6.5.5 FPT STM EXT.1

The TOE incorporates an internal clock that is used to maintain date and time. This time source is considered reliable as it is supplied by industry standard hardware

and software. The Security Administrator sets the date and time during initial TOE configuration and may change the time during operation.

93 The TOE makes used of time for the following:

- a) Audit record timestamps
- b) Interactive session timeouts
- c) Account lockout timer
- d) Certificate validation

## 6.6 TOE Access

## 6.6.1 FTA\_SSL\_EXT.1

The TOE terminates an inactive local interactive session (CLI) following a specified period of time. The timeout value may be configured by the Security Administrator.

## 6.6.2 FTA SSL.3

The TOE terminates an inactive remote interactive session (Web UI / SSH CLI) following a specified period of time. The timeout value be configured by the Security Administrator.

## 6.6.3 FTA SSL.4

Administrative users may terminate their own sessions at any time.

## 6.6.4 FTA\_TAB.1

The TOE displays an administrator configurable message to users prior to login at the CLI and Web GUI.

## 6.7 Trusted Path/Channels

### 6.7.1 FTP ITC.1

98

The TOE supports secure communication with the following IT entities:

a) Syslog server via SSH

## 6.7.2 FTP TRP.1/Admin

The TOE provides the following trusted paths for remote administration:

- a) Web GUI over HTTPS
- b) CLI over SSH

# 7 Rationale

# 7.1 Conformance Claim Rationale

The following rationale is presented with regard to the PP conformance claims:

- a) **TOE type.** As identified in section 2.1, the TOE is network device, consistent with the NDcPP.
- b) **Security problem definition.** As shown in section 3, the threats, OSPs and assumptions are reproduced directly from the NDcPP.
- c) **Security objectives.** As shown in section 4, the security objectives are reproduced directly from the NDcPP.
- d) **Security requirements.** As shown in section 5, the security requirements are reproduced directly from the NDcPP. No additional requirements have been specified.

# 7.2 Security Objectives Rationale

All security objectives are drawn directly from the NDcPP.

# 7.3 Security Requirements Rationale

All security requirements are drawn directly from the NDcPP. Table 16 presents a mapping between threats and SFRs as presented in the NDcPP.

**Table 16: NDcPP SFR Rationale** 

Identifier	SFR Rationale
T.UNAUTHORIZED_ADMINIS TRATOR_ACCESS	<ul> <li>The Administrator role is defined in FMT_SMR.2 and the relevant administration capabilities are defined in FMT_SMF.1 and FMT_MTD.1/CoreData, with optional additional capabilities in FMT_MOF.1/Services and FMT_MOF.1/Functions</li> </ul>
	<ul> <li>The actions allowed before authentication of an Administrator are constrained by FIA_UIA_EXT.1, and include the advisory notice and consent warning message displayed according to FTA_TAB.1</li> </ul>
	<ul> <li>The requirement for the Administrator authentication process is described in FIA_UAU_EXT.2</li> </ul>
	<ul> <li>Locking of Administrator sessions is ensured by FTA_SSL_EXT.1 (for local sessions), FTA_SSL.3 (for remote sessions), and FTA_SSL.4 (for all interactive sessions)</li> </ul>
	<ul> <li>The secure channel used for remote Administrator connections is specified in FTP_TRP.1/Admin</li> </ul>
	(Malicious actions carried out from an Administrator session are separately addressed by T.UNDETECTED_ACTIVITY)

Identifier	SFR Rationale
	(Protection of the Administrator credentials is separately addressed by T.PASSWORD_CRACKING).
T.WEAK_CRYPTOGRAPHY	<ul> <li>Requirements for key generation and key distribution are set in FCS_CKM.1 and FCS_CKM.2 respectively</li> <li>Requirements for use of cryptographic schemes are set in FCS_COP.1/DataEncryption, FCS_COP.1/SigGen, FCS_COP.1/Hash, and FCS_COP.1/KeyedHash</li> <li>Requirements for random bit generation to support key generation and secure protocols (see SFRs resulting from T.UNTRUSTED_COMMUNICATION_CHANNELS) are set in FCS_RBG_EXT.1</li> <li>Management of cryptographic functions is specified in FMT_SMF.1</li> </ul>
T.UNTRUSTED_COMMUNI CATION_CHANNELS	The general use of secure protocols for identified communication channels is described at the top level in FTP_ITC.1 and FTP_TRP.1/Admin; for distributed TOEs the requirements for inter-component communications are addressed by the requirements in FPT_ITT.1
	Requirements for the use of secure communication protocols are set for all the allowed protocols in FCS_DTLSC_EXT.1, FCS_DTLSC_EXT.2, FCS_DTLSS_EXT.1, FCS_DTLSS_EXT.2, FCS_HTTPS_EXT.1, FCS_IPSEC_EXT.1, FCS_SSHC_EXT.1, FCS_SSHS_EXT.1, FCS_TLSC_EXT.1, FCS_TLSC_EXT.1, FCS_TLSC_EXT.2
	Optional and selection-based requirements for use of public key certificates to support secure protocols are defined in FIA_X509_EXT.1, FIA_X509_EXT.2, FIA_X509_EXT.3
T.WEAK_AUTHENTICATIO N_ENDPOINTS	The use of appropriate secure protocols to provide authentication of endpoints (as in the SFRs addressing T.UNTRUSTED_COMMUNICATION_CHANNELS) are ensured by the requirements in FTP_ITC.1 and FTP_TRP.1/Admin; for distributed TOEs the authentication requirements for endpoints in inter-component communications are addressed by the requirements in FPT_ITT.1
	Additional possible special cases of secure authentication during registration of distributed TOE components are addressed by FCO_CPC_EXT.1 and FTP_TRP.1/Join.
T.UPDATE_COMPROMISE	Requirements for protection of updates are set in FPT_TUD_EXT.1
	Additional optional use of certificate-based protection of signatures can be specified using FPT_TUD_EXT.2, supported by the X.509 certificate processing requirements in FIA_X509_EXT.1, FIA_X509_EXT.2 and FIA_X509_EXT.3

Identifier	SFR Rationale
	Requirements for management of updates are defined in FMT_SMF.1 and (for manual updates) in FMT_MOF.1/ManualUpdate, with optional requirements for automatic updates in FMT_MOF.1/AutoUpdate
T.UNDETECTED_ACTIVITY	Requirements for basic auditing capabilities are specified in FAU_GEN.1 and FAU_GEN.2, with timestamps provided according to FPT_STM_EXT.1
	<ul> <li>Requirements for protecting audit records stored on the TOE are specified in FAU_STG.1</li> </ul>
	<ul> <li>Requirements for secure transmission of local audit records to an external IT entity via a secure channel are specified in FAU_STG_EXT.1</li> </ul>
	Optional additional requirements for dealing with potential loss of locally stored audit records are specified in FAU_STG_EXT.2/LocSpace, and FAU_STG.3/LocSpace
	If (optionally) configuration of the audit functionality is provided by the TOE then this is specified in FMT_SMF.1, and confining this functionality to Security Administrators is required by FMT_MOF.1/Functions.
T.SECURITY_FUNCTIONAL ITY_COMPROMISE	Protection of secret/private keys against compromise is specified in FPT_SKP_EXT.1
	Secure destruction of keys is specified in FCS_CKM.4
	<ul> <li>If (optionally) management of keys is provided by the TOE then this is specified in FMT_SMF.1, and confining this functionality to Security Administrators is required by FMT_MTD.1/CryptoKeys</li> </ul>
	(Protection of passwords is separately covered under T.PASSWORD_CRACKING)
T.PASSWORD_CRACKING	Requirements for password lengths and available characters are set in FIA_PMG_EXT.1
	<ul> <li>Protection of password entry by providing only obscured feedback is specified in FIA_UAU.7</li> </ul>
	<ul> <li>Actions on reaching a threshold number of consecutive password failures are specified in FIA_AFL.1</li> </ul>
	Requirements for secure storage of passwords are set in FPT_APW_EXT.1.
T.SECURITY_FUNCTIONAL ITY_FAILURE	Requirements for running self-test(s) are defined in FPT_TST_EXT.1
	Optional use of certificates to support self-test(s) is defined in FPT_TST_EXT.2 (with support for the use of certificates in FIA_X509_EXT.1, FIA_X509_EXT.2, and FIA_X509_EXT.3),

# **Annex A: Extended Components Definition**

This annex reproduces the NDcPP Appendix C extended components definition.

# **Security Audit (FAU)**

## Security Audit Data Generation (FAU\_GEN\_EXT)

## Family Behaviour

This component defines the requirements for components in a distributed TOE to generate security audit data.

## Component levelling



FAU\_GEN\_EXT.1 Security audit data shall be generated by all components in a distributed TOE

## Management: FAU\_GEN\_EXT.1

The following actions could be considered for the management functions in FMT:

a) The TSF shall have the ability to configure the cryptographic functionality.

## Audit: FAU\_GEN\_EXT.1

The following actions should be auditable if FAU\_GEN Security audit data generation is included in the PP/ST:

a) No audit necessary.

# FAU\_ GEN\_EXT.1 Security Audit Data Generation for Distributed TOE Components

FAU\_GEN\_EXT.1 Security Audit Data Generation

Hierarchical to: No other components.

Dependencies: None.

FAU\_GEN\_EXT.1.1. The TSF shall be able to generate audit records for each TOE

component. The audit records generated by the TSF of each TOE component shall include the subset of security relevant audit events

which can occur on the TOE component.

**Application Note 135** 


The TOE must be able to generate audit records for each TOE component. Some TOE components of a distributed TOE might not implement the complete TSF of the overall TOE but only a subset of the TSF. The audit records for each TOE component need to cover all security relevant audit events according to the subset of the TSF implemented by this particular TOE component but not necessarily all security relevant audit events according to the TSF of the overall TOE. If a security-relevant event can occur on multiple TOE components, it needs to cause generation of an audit record uniquely identifying the component associated with the event. The ST author shall identify for each TOE component which of the overall required audit events defined in FAU\_GEN.1.1 are logged. The ST author may decide to do this by providing a corresponding table. The information provided needs to be in agreement with Table 1. The overall TOE needs to cover all auditable events listed in Table 2 (and Tables 4 and 5 as applicable to the overall TOE).

## Protected audit event storage (FAU\_STG\_EXT)

## **Family Behaviour**

This component defines the requirements for the TSF to be able to securely transmit audit data between the TOE and an external IT entity.

### Component levelling



FAU\_STG\_EXT.1 Protected audit event storage requires the TSF to use a trusted channel implementing a secure protocol.

FAU\_STG\_EXT.2 Counting lost audit data requires the TSF to provide information about audit records affected when the audit log becomes full.

FAU\_STG\_EXT.3 Protected Local audit event storage for distributed TOEs requires the TSF to use a trusted channel to protect audit transfer to another TOE component.

FAU\_STG\_EXT.4 Protected Remote audit event storage for distributed TOEs requires the TSF to use a trusted channel to protect audit transfer to another TOE component.

Management: FAU\_STG\_EXT.1, FAU\_STG\_EXT.2, FAU\_STG\_EXT.3, FAU\_STG\_EXT.4

The following actions could be considered for the management functions in FMT:

a) The TSF shall have the ability to configure the cryptographic functionality.

Audit: FAU STG EXT.1, FAU STG EXT.2, FAU STG EXT.3, FAU STG EXT.4

The following actions should be auditable if FAU\_GEN Security audit data generation is included in the PP/ST:

a) No audit necessary.

## FAU\_ STG\_EXT.1 Protected Audit Event Storage

## FAU\_STG\_EXT.1 Protected Audit Event Storage

Hierarchical to: No other components.

Dependencies: FAU\_GEN.1 Audit data generation

FTP\_ITC.1 Inter-TSF Trusted Channel

FAU\_STG\_EXT.1.1 The TSF shall be able to transmit the generated audit data to an external

IT entity using a trusted channel according to FTP ITC.

Application Note 136

For selecting the option of transmission of generated audit data to an external IT entity the TOE relies on a non-TOE audit server for storage and review of audit records. The storage of these audit records and the ability to allow the Administrator to review these audit records is provided by the operational environment in that case. Since the external audit server is not part of the TOE, there are no requirements on it except the capabilities for ITC transport for audit data. No requirements are placed upon the format or underlying protocol of the audit data being transferred. The TOE must be capable of being configured to transfer audit data to an external IT entity without Administrator intervention. Manual transfer would not meet the requirements. Transmission could be done in real-time or periodically. If the transmission is not done in real-time then the TSS describes what event stimulates the transmission to be made and what range of frequencies the TOE supports for making transfers of audit data to the audit server; the TSS also suggests typical acceptable frequencies for the transfer.

For distributed TOEs each component must be able to export audit data across a protected channel external (FTP\_ITC.1) or intercomponent (FPT\_ITT.1 or FTP\_ITC.1) as appropriate. At least one component of the TOE must be able to export audit records via FTP\_ITC.1 such that all TOE audit records can be exported to an external IT entity.

FAU\_STG\_EXT.1.2 The TSF shall be able to store generated audit data on the TOE itself. [selection:

- TOE shall consist of a single standalone component that stores audit data locally,
- The TOE shall be a distributed TOE that stores audit data on the following TOE components: [assignment: identification of TOE components].
- The TOE shall be a distributed TOE with storage of audit data provided externally for the following TOE components: [assignment: list of TOE components that do not store audit data locally and the other TOE components to which they transmit their generated audit data].

## Application Note 137

If the TOE is a standalone TOE (i.e. not a distributed TOE) the option 'The TOE shall consist of a single standalone component that stores audit data locally' shall be selected.

If the TOE is a distributed TOE the option 'The TOE shall be a distributed TOE that stores audit data on the following TOE components: [assignment: identification of TOE components]' shall be selected and the TOE components which store audit data locally shall be listed in the assignment. Since all TOEs are required to provide functions to store audit data locally this option needs to be selected for all distributed TOEs. In addition, FAU\_GEN\_EXT.1 and FAU\_STG\_EXT.3 shall be claimed in the ST. If the distributed TOE consists only of components which are storing audit data locally, it is sufficient to select only the option 'The TOE shall be a distributed TOE that stores audit data on the following TOE components: [assignment: identification of TOE components]' and add FAU\_GEN\_EXT.1 and FAU\_STG\_EXT.3.

If the TOE is a distributed TOE and some TOE components are not storing audit data locally, the option 'The TOE shall be a distributed TOE with storage of audit data provided externally for the following TOE components: [assignment: list of TOE components that do not store audit data locally and the other TOE components to which they transmit their generated audit data]' shall be selected in addition to the option 'The TOE shall be a distributed TOE that stores audit data on the following TOE components: [assignment: identification of TOE components]'. In that case FAU\_STG\_EXT.4 shall be claimed in the ST in addition to FAU\_GEN\_EXT.1 and FAU\_STG\_EXT.3. For the option 'The TOE shall be a distributed TOE with storage of audit data provided externally for the following TOE components: [assignment: list of TOE components that do not store audit data locally and the other TOE components to which they transmit their generated audit data]' the TOE components that to not store audit data locally shall be mapped to the TOE components to which they transmit their generated audit data.

For distributed TOEs this SFR can be fulfilled either by every TOE component storing its own security audit data locally or by one or more TOE components storing audit data locally and other TOE components which are not storing audit information locally sending security audit data to other TOE components for local storage. For the transfer of security audit data between TOE components a protected channel according to FTP\_ITC.1 or FPT\_ITT.1 shall be used. The TSS shall describe which TOE components store security audit data locally and which TOE components do not store security audit data locally. For the latter, the TSS shall describe at which other TOE component the audit data is stored locally.

FAU\_STG\_EXT.1.3 The TSF shall [selection: drop new audit data, overwrite previous audit records according to the following rule: [assignment: rule for overwriting previous audit records], [assignment: other action]] when the local storage space for audit data is full.

#### Application Note 138

The external log server might be used as alternative storage space in case the local storage space is full. The "other action" could in this case be defined as "send the new audit data to an external IT entity".

For distributed TOEs each component is not required to store generated audit data locally but the overall TOE needs to be able to store audit data locally. Each component must at least provide the ability to temporarily buffer audit information locally to ensure that audit records are preserved in case of network connectivity issues. Buffering audit information locally, does not necessarily involve non-volatile memory: audit information could be buffered in volatile memory. However, the local storage of audit information in the sense of FAU\_STG\_EXT.1.3 needs to be done in non-volatile memory. For every component which performs local storage of audit information, the behaviour when local storage is exhausted needs to be described. For every component which is buffering audit information instead of storing audit information locally itself, it needs to be described what happens in case the buffer space is exhausted.

## FAU STG EXT.2 Counting lost audit data

FAU\_STG\_EXT.2 Counting lost audit data

Hierarchical to: No other components.

Dependencies: FAU GEN.1 Audit data generation

FAU\_STG\_EXT.1 External Audit Trail Storage

FAU\_STG\_EXT.2.1 The TSF shall provide information about the number of [selection:

dropped, overwritten, [assignment: other information]] audit records in the case where the local storage has been filled and the TSF takes one

of the actions defined in FAU\_STG\_EXT.1.3.

**Application Note 139** 

This option should be chosen if the TOE supports this functionality.

In case the local storage for audit records is cleared by the Administrator, the counters associated with the selection in the SFR should be reset to their initial value (most likely to 0). The guidance documentation should contain a warning for the Administrator about the loss of audit data when he clears the local storage for audit records.

For distributed TOEs each component that implements counting of lost audit data has to provide a mechanism for Administrator access to, and management of, this information.

If FAU\_STG\_EXT.2 is added to the ST, the ST has to make clear any situations in which lost audit data is not counted.

# FAU\_ STG\_EXT.3 Protected Local Audit Event Storage for Distributed TOEs

## FAU\_STG\_EXT.3 Protected Audit Event Storage

Hierarchical to: No other components.

Dependencies: FAU GEN EXT.1 Security Audit data generation for Distributed TOE

Components [FPT\_ITT.1 Intra-TSF Trusted Channel or FTP\_ITC.1 Inter-

TSF Trusted Channel]

FAU STG EXT.3.1 The TSF of each TOE component which stores security audit data locally

shall perform the following actions when the local storage space for audit data is full: [assignment: table of components and for each component its action chosen according to the following: [selection: drop new audit data,

overwrite previous audit records according to the following rule:

[assignment: rule for overwriting previous audit records], [assignment:

other action]]].

Application Note 140

If a component of a distributed TOE collects data from other components and then forwards it to another component or external IT entity (cf. FAU\_STG\_EXT.1.1) then the operations in this SFR must be performed in a way to cover the storage space action(s) for all of the audit data that the TOE collects (i.e. not just for the data generated by the collecting component for itself).

It is acceptable for a TOE component to store audit information in multiple places (e.g. for redundancy), whether locally in the TOE component itself and in another TOE component, or in more than one other TOE component.

TOE components are not required to monitor or audit connectivity or network outages between TOE components. This aspect is covered by the assumption A.COMPONENTS RUNNING.

# FAU\_ STG\_EXT.4 Protected Remote Audit Event Storage for Distributed TOEs

## FAU STG EXT.4 Protected Audit Event Storage

Hierarchical to: No other components.

Dependencies: FAU\_GEN\_EXT.1 Security Audit data generation for Distributed TOE

Components [FPT\_ITT.1 Intra-TSF Trusted Channel or FTP\_ITC.1 Inter-

TSF Trusted Channel]

FAU STG EXT.4.1 Each TOE component which does not store security audit data locally

shall be able to buffer security audit data locally until it has been transferred to another TOE component that stores or forwards it. All transfer of audit records between TOE components shall use a protected

channel according to [selection: FPT\_ITT.1, FTP\_ITC.1].

#### **Application Note 141**

If a component of a distributed TOE collects data from other components and then forwards it to another component or external IT entity (cf. FAU\_STG\_EXT.1.1) then the operations in this SFR must be performed in a way to cover the storage space action(s) for all of the audit data that the TOE collects (i.e. not just for the data generated by the collecting component for itself).

It is acceptable for a TOE component to store audit information in multiple places (e.g. for redundancy), whether locally in the TOE component itself and in another TOE component, or in more than one other TOE component.

TOE components are not required to monitor or audit connectivity or network outages between TOE components. This aspect is covered by the assumption A.COMPONENTS\_RUNNING.

# **Cryptographic Support (FCS)**

Random Bit Generation (FCS\_RBG\_EXT)

## FCS\_RBG\_EXT.1 Random Bit Generation

## Family Behaviour

Components in this family address the requirements for random bit/number generation. This is a new family defined for the FCS class.

#### Component levelling

FCS\_RBG\_EXT Random Bit Generation 1

FCS\_RBG\_EXT.1 Random Bit Generation requires random bit generation to be performed in accordance with selected standards and seeded by an entropy source.

Management: FCS\_RBG\_EXT.1

The following actions could be considered for the management functions in FMT:

a) There are no management activities foreseen

Audit: FCS RBG EXT.1

The following actions should be auditable if FAU\_GEN Security audit data generation is included in the PP/ST:

a) Minimal: failure of the randomization process

#### FCS RBG EXT.1 Random Bit Generation

Hierarchical to: No other components

Dependencies: No other components

FCS RBG EXT.1.1 The TSF shall perform all deterministic random bit generation services in

accordance with ISO/IEC 18031:2011 using [selection: Hash DRBG

(any), HMAC DRBG (any), CTR DRBG (AES)].

FCS\_RBG\_EXT.1.2 The deterministic RBG shall be seeded by at least one entropy source

that accumulates entropy from [selection: [assignment: number of software-based sources] software-based noise source, [assignment: number of hardware-based sources] hardware-based noise source] with a minimum of [selection: 128 bits, 192 bits, 256 bits] of entropy at least equal to the greatest security strength, according to ISO/IEC 18031:2011 Table C.1 "Security Strength Table for Hash Functions", of the keys and

hashes that it will generate.

Application Note 142

For the first selection in FCS\_RBG\_EXT.1.2, the ST author selects at least one of the types of noise sources. If the TOE contains multiple noise sources of the same type, the ST author fills the assignment with the appropriate number for each type of source (e.g., 2 software-based noise sources, 1 hardware-based noise source). The documentation and tests required in the Evaluation Activity for this element should be repeated to cover each source indicated in the ST.

ISO/IEC 18031:2011 contains three different methods of generating random numbers; each of these, in turn, depends on underlying cryptographic primitives (hash functions/ciphers). The ST author will select the function used and include the specific underlying cryptographic primitives used in the requirement. While any of the identified hash functions (SHA-1, SHA-256, SHA-384, SHA-512) are allowed for Hash\_DRBG or HMAC\_DRBG, only AES-based implementations for CTR\_DRBG are allowed.

If the key length for the AES implementation used here is different than that used to encrypt the user data, then FCS\_COP.1 may have to be adjusted or iterated to reflect the different key length. For the selection in FCS\_RBG\_EXT.1.2, the ST author selects the minimum number of bits of entropy that is used to seed the RBG, which must be equal or greater than the security strength of any key generated by the TOE.

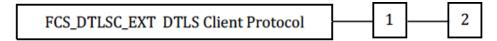
Cryptographic Protocols (FCS\_DTLSC\_EXT, FCS\_DTLSS\_EXT, FCS\_HTTPS\_EXT, FCS\_IPSEC\_EXT, FCS\_NTP\_EXT, FCS\_SSHC\_EXT, FCS\_SSHS\_EXT, FCS\_TLSS\_EXT)

## FCS DTLSC EXT DTLS Client Protocol

## **Family Behaviour**

The component in this family addresses the ability for a client to use DTLS to protect data between the client and a server using the DTLS protocol.

## Component levelling



FCS\_DTLSC\_EXT.1 DTLS Client requires that the client side of DTLS be implemented as specified.

FCS\_DTLSC\_EXT.2 DTLS Client requires that the client side of the DTLS implementation include mutual authentication.

Management: FCS\_DTLSC\_EXT.1, FCS\_DTLSC\_EXT.2

The following actions could be considered for the management functions in FMT:

a) There are no management activities foreseen.

Audit: FCS\_DTLSC\_EXT.1, FCS\_DTLSC\_EXT.2

The following actions should be considered for audit if FAU\_GEN Security audit data generation is included in the PP/ST:

- a) Failure of DTLS session establishment
- b) DTLS session establishment
- DTLS session termination

## FCS\_DTLSC\_EXT.1 DTLS Client Protocol

Hierarchical to: No other components

Dependencies: FCS CKM. 1DataEncryption1 Cryptographic Key Generation

FCS\_CKM.2 Cryptographic Key Establishment

FCS\_COP.1/DataEncryption Cryptographic operation (AES Data

encryption/decryption)

FCS\_COP.1/SigGen1SigGen Cryptographic operation (Signature

Generation and Verification)

FCS\_COP.1/Hash Cryptographic operation (Hash Algorithm) FCS\_COP.1/KeyedHash Cryptographic operation (Keyed Hash

Algorithm)

FCS RBG EXT.1 Random Bit Generation

FCS\_DTLSC\_EXT.1.1 The TSF shall implement [selection: DTLS 1.2 (RFC 6347), DTLS 1.0 (RFC 4347)] supporting the following ciphersuites:

[assignment: List of optional ciphersuites and reference to RFC in which each is defined]

#### **Application Note 143**

The ciphersuites to be tested in the evaluated configuration are limited by this requirement. The ST author should select the ciphersuites that are supported.

These requirements will be revisited as new DTLS versions are standardized by the IETF.

In a future version of this cPP DTLS v1.2 will be required for all TOEs.

FCS\_DTLSC\_EXT.1.2 The TSF shall verify that the presented identifier matches the reference identifier according to RFC 6125 section 6.

#### Application Note 144

The rules for verification of identity are described in Section 6 of RFC 6125. The reference identifier is established by the Administrator (e.g. entering a URL into a web browser or clicking a link), by configuration (e.g. configuring the name of a mail server or authentication server), or by an application (e.g. a parameter of an API) depending on the application service. Based on a singular reference identifier's source domain and application service type (e.g. HTTP, SIP, LDAP), the client establishes all reference identifiers which are acceptable, such as a Common Name for the Subject Name field of the certificate and a (case-insensitive) DNS name, URI name, and Service Name for the Subject Alternative Name field. The client then compares this list of all acceptable reference identifiers to the presented identifiers in the DTLS server's certificate.

The preferred method for verification is the Subject Alternative Name using DNS names, URI names, or Service Names. Verification using the Common Name is required for the purposes of backwards compatibility. Additionally, support for use of IP addresses in the Subject Name or Subject Alternative name is discouraged as against best practices but may be implemented. Finally, the client should avoid constructing reference identifiers using wildcards. However, if the presented identifiers include wildcards, the client must follow the best practices regarding matching; these best practices are captured in the evaluation activity.

FCS\_DTLSC\_EXT.1.3 When establishing a trusted channel, by default the TSF shall not establish a trusted channel if the server certificate is invalid. The TSF shall also [selection:

- Not implement any administrator override mechanism
- require administrator authorization to establish the connection if the TSF fails to [selection: match the reference identifier, validate certificate path, validate expiration date, determine the revocation status] of the presented server certificate

].

#### **Application Note 145**

"Revocation status" refers to a OCSP or CRL response that indicates the presented certificate is invalid. Inability to make a connection to determine validity shall be handled as specified in FIA X509 EXT.2.2.

If DTLS is selected in FTP\_ITC then certificate validity is tested in accordance with testing performed for FIA\_X509\_EXT.1/Rev.

If DTLS is selected in FPT\_ITT, then certificate validity is tested in accordance with testing performed for FIA X509 EXT.1/ITT.

FCS DTLSC EXT.1.4 The TSF shall [selection: not present the Supported Elliptic Curves Extension, present the Supported Elliptic Curves Extension with the following NIST curves: [selection: secp256r1, secp384r1, secp521r1] and no other curves] in the Client Hello.

#### Application Note 146

If ciphersuites with elliptic curves were selected in FCS DTLSC EXT.1.1, a selection of one or more curves is required. If no ciphersuites with elliptic curves were selected in FCS\_DTLS\_EXT.1.1, then "not present the Supported Elliptic Curves Extension" should be selected.

This requirement limits the elliptic curves allowed for authentication and key agreement to the NIST curves from FCS COP.1/SigGen and FCS CKM.1 and FCS CKM.2. This extension is required for clients supporting Elliptic Curve ciphersuites.

## FCS DTLSC EXT.2 DTLS Client Protocol with Authentication

FCS DTLSC EXT.1 DTLS Client Protocol Hierarchical to:

Dependencies: FCS\_CKM.1/DataEncryption Cryptographic Key Generation

FCS CKM.2 Cryptographic Key Establishment

FCS COP.1/DataEncryption Cryptographic operation (AES Data

encryption/decryption)

FCS COP.1/SigGen Cryptographic operation (Signature Generation and

Verification)

FCS\_COP.1/Hash Cryptographic operation (Hash Algorithm) FCS COP.1/KeyedHash Cryptographic operation (Keyed Hash

Algorithm)

FCS RBG EXT.1 Random Bit Generation

FCS\_DTLSC\_EXT.2.1 The TSF shall implement [selection: DTLS 1.2 (RFC 6347), DTLS 1.0

(RFC 4347)] supporting the following ciphersuites:

[assignment: List of optional ciphersuites and reference to RFC in which each is defined].

#### Application Note 147

The ST author should select the ciphersuites that are supported.

These requirements will be revisited as new DTLS versions are standardized by the IETF.

In a future version of this cPP DTLS v1.2 will be required for all TOEs.

FCS DTLSC EXT.2.2 The TSF shall verify that the presented identifier matches the reference identifier according to RFC 6125 section 6.

#### Application Note 148

The rules for verification of identity are described in Section 6 of RFC 6125. The reference identifier is established by the Administrator (e.g. entering a URL into a web browser or clicking a link), by configuration (e.g. configuring the name of a mail server or authentication server), or by an application (e.g. a parameter of an API) depending on the application service. Based on a singular reference identifier's source domain and application service type (e.g. HTTP, SIP, LDAP), the client establishes all reference identifiers which are acceptable, such as a Common Name for the Subject Name field of the certificate and a (case-insensitive) DNS name, URI name, and Service Name for

the Subject Alternative Name field. The client then compares this list of all acceptable reference identifiers to the presented identifiers in the DTLS server's certificate.

FCS\_DTLSC\_EXT.2.3 When establishing a trusted channel, by default the TSF shall not establish a trusted channel if the server certificate is invalid. The TSF shall also [selection:

- Not implement any administrator override mechanism
- require administrator authorization to establish the connection if the TSF fails to [selection: match the reference identifier, validate certificate path, validate expiration date, determine the revocation status] of the presented server certificate

].

#### **Application Note 149**

"Revocation status" refers to a OCSP or CRL response that indicates the presented certificate is invalid. Inability to make a connection to determine validity shall be handled as specified in FIA X509 EXT.2.2.

If DTLS is selected in FTP\_ITC then certificate validity is tested in accordance with testing performed for FIA\_X509\_EXT.1/Rev.

If DTLS is selected in FPT\_ITT, then certificate validity is tested in accordance with testing performed for FIA X509 EXT.1/ITT.

FCS\_DTLSC\_EXT.2.4 The TSF shall [selection: not present the Supported Elliptic Curves Extension, present the Supported Elliptic Curves Extension with the following NIST curves: [selection: secp256r1, secp384r1, secp521r1] and no other curves] in the Client Hello].

#### Application Note 150

If ciphersuites with elliptic curves were selected in FCS\_DTLSC\_EXT.2.1, a selection of one or more curves is required. If no ciphersuites with elliptic curves were selected in FCS\_DTLS\_EXT.2.1, then "not present the Supported Elliptic Curves Extension" should be selected.

This requirement limits the elliptic curves allowed for authentication and key agreement to the NIST curves from FCS\_COP.1/SigGen and FCS\_CKM.1 and FCS\_CKM.2. This extension is required for clients supporting Elliptic Curve ciphersuites.

FCS\_DTLSC\_EXT.2.5 The TSF shall support mutual authentication using X.509v3 certificates.

## **Application Note 151**

The use of X.509v3 certificates for TLS is addressed in FIA\_X509\_EXT.2.1. This requirement adds that this use must include the client must be capable of presenting a certificate to a DTLS server for DTLS mutual authentication.

FCS\_DTLSC\_EXT.2.6 The TSF shall [selection: terminate the DTLS session, silently discard the record] if a message received contains an invalid MAC.

#### Application Note 152

The Message Authentication Code (MAC) is negotiated during DTLS handshake phase and is used to protect integrity of messages received from the sender during DTLS data exchange. If MAC verification fails, the session must be terminated or the record must be silently discarded.

FCS\_DTLSC\_EXT.2.7 The TSF shall detect and silently discard replayed messages for:

- DTLS records previously received.
- DTLS records too old to fit in the sliding window.

### Application Note 153

Replay Detection is described in section 4.1.2.6 of DTLS 1.2 (RFC 6347) and section 4.1.2.5 of DTLS 1.0 (RFC 4347). For each received record, the receiver verifies the record contains a sequence number is within the sliding receive window and does not duplicate the sequence number of any other record received during the session.

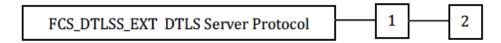
"Silently Discard" means the TOE discards the packet responding.

## FCS\_DTLSS\_EXT DTLS Server Protocol

### **Family Behaviour**

The component in this family addresses the ability for a server to use DTLS to protect data between a client and the server using the DTLS protocol.

## Component levelling



FCS\_DTLSS\_EXT.1 DTLS Server requires that the server side of TLS be implemented as specified.

FCS\_DTLSS\_EXT.2: DTLS Server requires the mutual authentication be included in the DTLS implementation.

Management: FCS\_DTLSS\_EXT.1, FCS\_DTLSS\_EXT.2

The following actions could be considered for the management functions in FMT:

There are no management activities foreseen.

Audit: FCS\_DTLSS\_EXT.1, FCS\_DTLSS\_EXT.2

The following actions should be considered for audit if FAU\_GEN Security audit data generation is included in the PP/ST:

- Failure of DTLS session establishment.
- b) DTLS session establishment
- c) DTLS session termination

### FCS DTLSS EXT.1 DTLS Server Protocol

Hierarchical to: No other components

Dependencies: FCS\_CKM.1 Cryptographic Key Generation

FCS CKM.2 Cryptographic Key Establishment

FCS\_COP.1//DataEncryption Cryptographic operation (AES Data

encryption/decryption)

FCS COP.1//SigGen Cryptographic operation (Signature Generation

and Verification)

FCS\_COP.1/Hash Cryptographic operation (Hash Algorithm) FCS\_COP.1/KeyedHash Cryptographic operation (Keyed Hash Algorithm)

## FCS\_RBG\_EXT.1 Random Bit Generation

FCS\_DTLSS\_EXT.1.1 The TSF shall implement [selection: DTLS 1.2 (RFC 6347), DTLS 1.0 (RFC 4347)] supporting the following ciphersuites:

• [assignment: List of optional ciphersuites and reference to RFC in which each is defined]

#### **Application Note 154**

The ciphersuites to be tested in the evaluated configuration are limited by this requirement. The ST author should select the ciphersuites that are supported.

These requirements will be revisited as new DTLS versions are standardized by the IETF.

In a future version of this cPP DTLS v1.2 will be required for all TOEs.

FCS\_DTLSS\_EXT.1.2 The TSF shall deny connections from clients requesting [assignment: list of protocol versions].

Application Note 155

This version of the cPP does not require the TOE to deny DTLS v1.0. In a future version of this cPP DTLS v1.0 will be required to be denied for all TOEs.

FCS\_DTLSS\_EXT.1.3 The TSF shall not proceed with a connection handshake attempt if the DTLS Client fails validation.

#### **Application Note 156**

The process to validate the IP address of a DTLS client is specified in section 4.2.1 of RFC 6347 (DTLS 1.2) and RFC 4347 (DTLS 1.0). The TOE validates the DTLS client during Connection Establishment (Handshaking) and prior to the TSF sending a Server Hello message. After receiving a ClientHello, the DTLS Server sends a HelloVerifyRequest along with a cookie. The cookie is a signed message using the keyed hash function specified in FCS\_COP.1 /KeyedHash. The DTLS Client then sends another ClientHello with the cookie attached. If the DTLS server successfully verifies the signed cookie, the Client is not using a spoofed IP address.

FCS\_DTLSS\_EXT.1.4 The TSF shall [selection: perform RSA key establishment with key size [selection: 2048 bits, 3072 bits, 4096 bits]; generate EC Diffie-Hellman parameters over NIST curves [selection: secp256r1, secp384r1, secp521r1] and no other curves; generate Diffie-Hellman parameters of size [selection: 2048 bits, 3072 bits]].

#### **Application Note 157**

If the ST lists a DHE or ECDHE ciphersuite in FCS\_DTLSS\_EXT.1.1, the ST must include the Diffie-Hellman or NIST curves selection in the requirement. FMT\_SMF.1 requires the configuration of the key agreement parameters in order to establish the security strength of the DTLS connection.

FCS\_DTLSS\_EXT.1.5 The TSF shall [selection: terminate the DTLS session, silently discard the record] if a message received contains an invalid MAC.

Application Note 158

The Message Authentication Code (MAC) is negotiated during DTLS handshake phase and is used to protect integrity of messages received from the sender during DTLS data exchange. If MAC verification fails, the session must be terminated or the record must be silently discarded.

FCS\_DTLSS\_EXT.1.6 The TSF shall detect and silently discard replayed messages for:

- DTLS records previously received.
- DTLS records too old to fit in the sliding window.

#### Application Note 159

Replay Detection is described in section 4.1.2.6 of DTLS 1.2 (RFC 6347) and section 4.1.2.5 of DTLS 1.0 (RFC 4347). For each received record, the receiver verifies the record contains a sequence number is within the sliding receive window and does not duplicate the sequence number of any other record received during the session.

"Silently Discard" means the TOE discards the packet without responding.

## FCS\_DTLSS\_EXT.2 DTLS Server Protocol with mutual authentication

Hierarchical to: FCS\_DTLSS\_EXT.1 DTLS Server Protocol

Dependencies: FCS\_CKM.1 Cryptographic Key Generation

FCS\_CKM.2 Cryptographic Key Establishment

FCS\_COP.1//DataEncryption Cryptographic operation (AES Data

encryption/decryption)

FCS\_COP.1//SigGen Cryptographic operation (Signature Generation

and Verification)

FCS\_COP.1/Hash Cryptographic operation (Hash Algorithm)
FCS\_COP.1/KeyedHash Cryptographic operation (Keyed Hash

Algorithm)

FCS RBG EXT.1 Random Bit Generation

FCS\_DTLSS\_EXT.2.1 The TSF shall implement [selection: DTLS 1.2 (RFC 6347), DTLS 1.0 (RFC 4347)] supporting the following ciphersuites:

• [assignment: List of optional ciphersuites and reference to RFC in which each is defined].

#### **Application Note 160**

The ciphersuites to be tested in the evaluated configuration are limited by this requirement. The ST author should select the ciphersuites that are supported.

These requirements will be revisited as new DTLS versions are standardized by the IETF.

In a future version of this cPP DTLS v1.2 will be required for all TOEs.

FCS\_DTLSS\_EXT.2.2 The TSF shall deny connections from clients requesting [assignment: list of protocol versions].

## Application Note 161

This version of the cPP does not require the TOE to deny DTLS v1.0. In a future version of this cPP DTLS v1.0 will be required to be denied for all TOEs.

FCS\_DTLSS\_EXT.2.3 The TSF shall not proceed with a connection handshake attempt if the DTLS Client fails validation.

#### Application Note 162

The process to validate the IP address of a DTLS client is specified in section 4.2.1 of RFC 6347 (DTLS 1.2) and RFC 4347 (DTLS 1.0). The TOE validates the DTLS client during Connection Establishment (Handshaking) and prior to the TSF sending a Server Hello message. After receiving a ClientHello, the DTLS Server sends a HelloVerifyRequest along with a cookie. The cookie is a signed message using the keyed hash function specified in FCS\_COP.1/KeyedHash. The DTLS Client then sends another ClientHello with the cookie attached. If the DTLS server successfully verifies the signed cookie, the Client is not using a spoofed IP address.

FCS\_DTLSS\_EXT.2.4 The TSF shall [selection: perform RSA key establishment with key size [selection: 2048 bits, 3072 bits, 4096 bits]; generate EC Diffie-Hellman parameters over NIST curves [selection: secp256r1, secp384r1, secp521r1] and no other curves; generate Diffie-Hellman parameters of size [selection: 2048 bits, 3072 bits]].

#### **Application Note 163**

If the ST lists a DHE or ECDHE ciphersuite in FCS\_DTLSS\_EXT.2.1, the ST must include the Diffie-Hellman or NIST curves selection in the requirement. FMT\_SMF.1 requires the configuration of the key agreement parameters in order to establish the security strength of the DTLS connection.

FCS\_DTLSS\_EXT.2.5 The TSF shall [selection: terminate the DTLS session, silently discard the record] if a message received contains an invalid MAC.

#### Application Note 164

The Message Authentication Code (MAC) is negotiated during the DTLS handshake phase and is used to protect integrity of messages received from the sender during DTLS data exchange. If MAC verification fails, the session must be terminated or the record must be silently discarded.

FCS DTLSS EXT.2.6 The TSF shall detect and silently discard replayed messages for:

- DTLS records that have previously been received.
- DTLS records too old to fit in the sliding window.

#### **Application Note 165**

Replay Detection is described in section 4.1.2.6 of DTLS 1.2 (RFC 6347) and section 4.1.2.5 of DTLS 1.0 (RFC 4347). For each received record, the receiver verifies the record contains a sequence number is within the sliding receive window and does not duplicate the sequence number of any other record received during the session.

"Silently Discard" means the TOE discards the packet without responding.

FCS\_DTLSS\_EXT.2.7 The TSF shall support mutual authentication of DTLS clients using X.509v3 certificates.

#### **Application Note 166**

The use of X.509v3 certificates for DTLS is addressed in FIA\_X509\_EXT.2.1. This requirement adds that this use must include support for client-side certificates for DTLS mutual authentication.

FCS\_DTLSS\_EXT.2.8 When establishing a trusted channel, by default the TSF shall not establish a trusted channel if the client certificate is invalid. The TSF shall also [selection:

- Not implement any administrator override mechanism
- require administrator authorization to establish the connection if the TSF fails to [selection: match the reference identifier, validate

certificate path, validate expiration date, determine the revocation status] of the presented client certificate

1.

## **Application Note 167**

"Revocation status" refers to a OCSP or CRL response that indicates the presented certificate is invalid. Inability to make a connection to determine validity shall be handled as specified in FIA X509 EXT.2.2.

If DTLS is selected in FTP\_ITC then certificate validity is tested in accordance with testing performed for FIA\_X509\_EXT.1/Rev.

If DTLS is selected in FPT\_ITT, then certificate validity is tested in accordance with testing performed for FIA X509 EXT.1/ITT.

FCS\_DTLSS\_EXT.2.9 The TSF shall not establish a trusted channel if the distinguished name (DN) or Subject Alternative Name (SAN) contained in a certificate does not match the expected identifier for the client.

Application Note 168

The client identifier may be in the Subject field or the Subject Alternative Name extension of the certificate. The expected identifier may either be configured, may be compared to the Domain Name, IP address, username, or email address used by the peer, or may be passed to a directory server for comparison.

## FCS\_HTTPS\_EXT.1 HTTPS Protocol

## Family Behaviour

Components in this family define the requirements for protecting remote management sessions between the TOE and a Security Administrator. This family describes how HTTPS will be implemented. This is a new family defined for the FCS Class.

#### Component levelling



FCS\_HTTPS\_EXT.1 HTTPS requires that HTTPS be implemented according to RFC 2818 and supports TLS.

Management: FCS HTTPS EXT.1

The following actions could be considered for the management functions in FMT:

a) There are no management activities foreseen.

Audit: FCS\_HTTPS\_EXT.1

The following actions should be auditable if FAU\_GEN Security audit data generation is included in the PP/ST:

a) There are no auditable events foreseen.

## FCS\_HTTPS\_EXT.1 HTTPS Protocol

Hierarchical to: No other components

Dependencies: [FCS TLSC EXT.1 TLS Client Protocol, or

FCS TLSS EXT.1 TLS Server Protocol

FCS HTTPS EXT.1.1 The TSF shall implement the HTTPS protocol that complies with RFC

2818.

FCS\_HTTPS\_EXT.1.2 The TSF shall implement the HTTPS protocol using TLS.

FCS\_HTTPS\_EXT.1.3 If a peer certificate is presented, the TSF shall [selection: not establish


the connection, request authorization to establish the connection, [assignment: other action]] if the peer certificate is deemed invalid.

## FCS\_IPSEC\_EXT.1 IPsec Protocol

### **Family Behaviour**

Components in this family address the requirements for protecting communications using IPsec.

## Component levelling



FCS IPSEC EXT.1 IPsec requires that IPsec be implemented as specified.

Management: FCS IPSEC EXT.1

The following actions could be considered for the management functions in FMT:

a) Maintenance of SA lifetime configuration

Audit: FCS\_IPSEC\_EXT.1

The following actions should be considered for audit if FAU\_GEN Security audit data generation is included in the PP/ST:

- Decisions to DISCARD, BYPASS, PROTECT network packets processed by the TOE.
- b) Failure to establish an IPsec SA
- c) IPsec SA establishment
- d) IPsec SA termination
- e) Negotiation "down" from an IKEv2 to IKEv1 exchange.

### FCS\_IPSEC\_EXT.1 Internet Protocol Security (IPsec) Communications

Hierarchical to: No other components

Dependencies: FCS CKM.1 Cryptographic Key Generation

FCS CKM.2 Cryptographic Key Establishment

FCS COP.1/DataEncryption Cryptographic operation (AES Data

encryption/decryption)

FCS COP.1/SigGen Cryptographic operation (Signature Generation and

Verification)

FCS\_COP.1/Hash Cryptographic operation (Hash Algorithm) FCS\_COP.1/KeyedHash Cryptographic operation (Keyed Hash

Algorithm)

FCS RBG EXT.1 Random Bit Generation

FCS\_IPSEC\_EXT.1.1 The TSF shall implement the IPsec architecture as specified in RFC 4301.

#### **Application Note 169**

RFC 4301 calls for an IPsec implementation to protect IP traffic through the use of a Security Policy Database (SPD). The SPD is used to define how IP packets are to be handled: PROTECT the packet (e.g., encrypt the packet), BYPASS the IPsec services (e.g., no encryption), or DISCARD the packet (e.g., drop the packet). The SPD can be implemented in various ways, including router access control lists, firewall rulesets, a "traditional" SPD, etc. Regardless of the implementation details, there is a notion of a "rule" that a packet is "matched" against and a resulting action that takes place.

While there must be a means to order the rules, a general approach to ordering is not mandated, as long as the SPD can distinguish the IP packets and apply the rules accordingly. There may be multiple SPDs (one for each network interface), but this is not required.

FCS\_IPSEC\_EXT.1.2 The TSF shall have a nominal, final entry in the SPD that matches anything that is otherwise unmatched, and discards it.

FCS\_IPSEC\_EXT.1.3 The TSF shall implement [selection: tunnel mode, transport mode].

FCS\_IPSEC\_EXT.1.4 The TSF shall implement the IPsec protocol ESP as defined by RFC 4303 using the cryptographic algorithms [selection: AES-CBC-128, AES-CBC-192, AES-CBC-256 (specified in RFC 3602), no other algorithm] together with a Secure Hash Algorithm (SHA)-based HMAC [selection: HMAC-SHA-1, HMAC-SHA-256, HMAC-SHA-384, HMAC-SHA-512, no other algorithm] and [selection: AES-GCM-128, AES-GCM-192, AES-GCM-256 (specified in RFC 4106), no other algorithm].

FCS IPSEC EXT.1.5 The TSF shall implement the protocol: [selection:

- IKEv1, using Main Mode for Phase 1 exchanges, as defined in RFCs 2407, 2408, 2409, RFC 4109, [selection: no other RFCs for extended sequence numbers, RFC 4304 for extended sequence numbers], and [selection: no other RFCs for hash functions, RFC 4868 for hash functions];
- IKEv2 as defined in RFCs 5996 [selection: with no support for NAT traversal, with mandatory support for NAT traversal as specified in RFC 5996, section 2.23)], and [selection: no other RFCs for hash functions, RFC 4868 for hash functions]].
- FCS\_IPSEC\_EXT.1.6 The TSF shall ensure the encrypted payload in the [selection: IKEv1, IKEv2] protocol uses the cryptographic algorithms [selection: AES-CBC-128, AES\_CBC-192 AES-CBC-256 (specified in RFC 3602), AES-GCM-128, AES-GCM-192, AES-GCM-256 (specified in RFC 5282)].

#### Application Note 170

AES-GCM-128, AES-GCM-192 and AES-GCM-256 may only be selected if IKEv2 is also selected, as there is no RFC defining AES-GCM for IKEv1.

FCS\_IPSEC\_EXT.1.7 The TSF shall ensure that [selection:

- IKEv1 Phase 1 SA lifetimes can be configured by a Security Administrator based on [selection:
  - number of bytes;
  - length of time, where the time values can be configured within [assignment: integer range including 24] hours;

];

- IKEv2 SA lifetimes can be configured by a Security Administrator based on [selection:
  - number of bytes;
  - length of time, where the time values can be configured within [assignment: integer range including 24] hours

]

].

#### **Application Note 171**

The ST author chooses either the IKEv1 requirements or IKEv2 requirements (or both, depending on the selection in FCS\_IPSEC\_EXT.1.5). The ST author chooses either volume-based lifetimes or time-based lifetimes (or a combination). This requirement must be accomplished by providing Security Administrator-configurable lifetimes (with appropriate instructions in documents mandated by AGD\_OPE). Hardcoded limits do not meet this requirement. In general, instructions for setting the parameters of the implementation, including lifetime of the SAs, should be included in the guidance documentation generated for AGD\_OPE.

FCS\_IPSEC\_EXT.1.8 The TSF shall ensure that [selection:

- IKEv1 Phase 2 SA lifetimes can be configured by a Security Administrator based on [selection:
  - o number of bytes;
  - length of time, where the time values can be configured within [assignment: integer range including 8] hours;

];

- IKEv2 Child SA lifetimes can be configured by a Security Administrator based on [selection:
  - number of bytes;
  - length of time, where the time values can be configured within [assignment: integer range including 8] hours;

]

].

#### Application Note 172

The ST author chooses either the IKEv1 requirements or IKEv2 requirements (or both, depending on the selection in FCS\_IPSEC\_EXT.1.5). The ST author chooses either volume-based lifetimes or time-based lifetimes (or a combination). This requirement must be accomplished by providing Security Administrator-configurable lifetimes (with appropriate instructions in documents mandated by AGD\_OPE). Hardcoded limits do not meet this requirement. In general, instructions for setting the parameters of the implementation, including lifetime of the SAs, should be included in the guidance documentation generated for AGD\_OPE.

FCS\_IPSEC\_EXT.1.9 The TSF shall generate the secret value x used in the IKE Diffie-Hellman key exchange ("x" in gx mod p) using the random bit generator specified in FCS\_RBG\_EXT.1, and having a length of at least [assignment: (one or more) number(s) of bits that is at least twice the security strength of the negotiated Diffie-Hellman group] bits.

## Application Note 173

For DH groups 19 and 20, the "x" value is the point multiplier for the generator point G.

Since the implementation may allow different Diffie-Hellman groups to be negotiated for use in forming the SAs, the assignment in FCS\_IPSEC\_EXT.1.9 may contain multiple values. For each DH group supported, the ST author consults Table 2 in NIST SP 800-57 "Recommendation for Key Management – Part 1: General" to determine the security strength ("bits of security") associated with the DH group. Each unique value is then used to fill in the assignment for this element. For example, suppose the implementation supports DH group 14 (2048-bit MODP) and group 20 (ECDH using NIST curve P-384). From Table 2, the bits of security value for group 14 is 112, and for group 20 it is 192.

FCS\_IPSEC\_EXT.1.10 The TSF shall generate nonces used in [selection: IKEv1, IKEv2] exchanges of length [selection:

- according to the security strength associated with the negotiated Diffie-Hellman group;
- at least 128 bits in size and at least half the output size of the negotiated pseudorandom function (PRF) hash

1.

#### Application Note 174

The ST author must select the second option for nonce lengths if IKEv2 is also selected (as this is mandated in RFC 5996). The ST author may select either option for IKEv1.

For the first option for nonce lengths, since the implementation may allow different Diffie-Hellman groups to be negotiated for use in forming the SAs, the assignment in FCS\_IPSEC\_EXT.1.10 may contain multiple values. For each DH group supported, the ST author consults Table 2 in NIST SP 800-57 "Recommendation for Key Management –Part 1: General" to determine the security strength ("bits of security") associated with the DH group. Each unique value is then used to fill in the assignment for this element. For example, suppose the implementation supports DH group 14 (2048-bit MODP) and group 20 (ECDH using NIST curve P-384). From Table 2, the bits of security value for group 14 is 112, and for group 20 it is 192.

Because nonces may be exchanged before the DH group is negotiated, the nonce used should be large enough to support all TOE-chosen proposals in the exchange.

FCS\_IPSEC\_EXT.1.11 The TSF shall ensure that IKE protocols implement DH Group(s) [selection: 14 (2048-bit MODP), 19 (256-bit Random ECP), 20 (384-bit Random ECP), 24 (2048-bit MODP with 256-bit POS)].

FCS\_IPSEC\_EXT.1.12 The TSF shall be able to ensure by default that the strength of the symmetric algorithm (in terms of the number of bits in the key) negotiated to protect the [selection: IKEv1 Phase 1, IKEv2 IKE\_SA] connection is greater than or equal to the strength of the symmetric algorithm (in terms of the number of bits in the key) negotiated to protect the [selection: IKEv1 Phase 2, IKEv2 CHILD\_SA] connection.

#### Application Note 175

The ST author chooses either or both of the IKE selections based on what is implemented by the TOE. Obviously, the IKE version(s) chosen should be consistent not only in this element, but with other choices for other elements in this component. While it is acceptable for this capability to be configurable, the default configuration in the evaluated configuration (either "out of the box" or by configuration guidance in the AGD documentation) must enable this functionality.

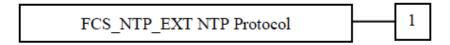
- FCS\_IPSEC\_EXT.1.13 The TSF shall ensure that all IKE protocols perform peer authentication using [selection: RSA, ECDSA] that use X.509v3 certificates that conform to RFC 4945 and [selection: Pre-shared Keys, no other method].
- FCS\_IPSEC\_EXT.1.14 The TSF shall only establish a trusted channel if the presented identifier in the received certificate matches the configured reference identifier, where the presented and reference identifiers are of the following fields and types: [selection: SAN: IP address, SAN: Fully Qualified Domain Name (FQDN), SAN: user FQDN, CN: IP address, CN: Fully Qualified Domain Name (FQDN), CN: user FQDN, Distinguished Name (DN)] and [selection: no other reference identifier type, [assignment: other supported reference identifier types]].

## FCS\_NTP\_EXT.1 NTP Protocol

## **Family Behaviour**

The component in this family addresses the ability for a TOE to protect NTP time synchronization traffic.

#### Component levelling



FCS\_NTP\_EXT.1 Requires NTP to be implemented as specified

Management: FCS NTP EXT.1

The following actions could be considered for the management functions in FMT:

a) Ability to configure NTP

Audit: FCS NTP EXT.1

The following actions should be considered for audit if FAU\_GEN Security audit data generation is included in the PP/ST:

a) No audit requirements are specified.

## FCS\_NTP\_EXT.1 NTP Protocol

Hierarchical to: No other components

Dependencies: FCS COP.1 Cryptographic operation

[FCS\_DTLSC\_EXT.1 DTLC Client Protocol or

FCS IPSEC EXT.1 IPsec Protocol]

FCS\_NTP\_EXT.1.1 The TSF shall use only the following NTP version(s) [selection: NTP v3

(RFC 1305), NTP v4 (RFC 5905)].

FCS NTP EXT.1.2 The TSF shall update its system time using [selection:

 Authentication using [selection: SHA1, SHA256, SHA384, SHA512, AES-CBC-128, AES-CBC-256] as the message digest algorithm(s);

• [selection: IPsec, DTLS] to provide trusted communication between

itself and an NTP time source.

].

FCS\_NTP\_EXT.1.3 The TSF shall not update NTP timestamp from broadcast and/or

multicast addresses.

Application Note 176

The broadcast and multicast addresses are deemed as any addressing scheme designed to be one-to-many.

FCS\_NTP\_EXT.1.4 The TSF shall support configuration of at least three (3) NTP time

sources.

Application Note 177

The TOE has to support configuration of at least three (3) time sources though not mandated that the TOE is configured to always use at least 3 time sources.

## FCS\_SSHC\_EXT.1 SSH Client

## **Family Behaviour**

The component in this family addresses the ability for a client to use SSH to protect data between the client and a server using the SSH protocol.

#### Component levelling



FCS\_SSHC\_EXT.1 SSH Client requires that the client side of SSH be implemented as specified.

Management: FCS SSHC EXT.1

The following actions could be considered for the management functions in FMT:

a) There are no management activities foreseen.

Audit: FCS SSHC EXT.1

The following actions should be considered for audit if FAU\_GEN Security audit data generation is included in the PP/ST:

- a) Failure of SSH session establishment
- b) SSH session establishment
- SSH session termination c)

#### **SSH Client Protocol** FCS SSHC EXT.1

Hierarchical to: No other components

Dependencies: FCS CKM.1Cryptographic Key Generation

> Cryptographic Key Establishment FCS CKM.2

FCS\_COP.1/DataEncryption Cryptographic operation (AES Data

encryption/decryption)

FCS COP.1/SigGen Cryptographic operation (Signature Generation and

Verification)

FCS COP.1/Hash Cryptographic operation (Hash Algorithm) FCS COP.1/KeyedHash Cryptographic operation (Keyed Hash

Algorithm)

FCS RBG EXT.1 Random Bit Generation

FCS SSHC EXT.1.1 The TSF shall implement the SSH protocol that complies with RFC(s) [selection: 4251, 4252, 4253, 4254, 5647, 5656, 6187, 6668, 8332].

**Application Note 178** 

The ST author selects which of the RFCs to which conformance is being claimed. Note that these need to be consistent with selections in later elements of this component (e.g., cryptographic algorithms permitted). RFC 4253 indicates that certain cryptographic algorithms are "REQUIRED". This means that the implementation must include support, not that the algorithms must be enabled for use. Ensuring that algorithms indicated as "REQUIRED" but not listed in the later elements of this component are implemented is out of scope of the evaluation activity for this requirement.

RFC 5647 only applies to the RFC compliant implementation of GCM; a TOE that only implements the "@openssh.com" variant of GCM should not select 5647. aes\*-gcm@openssh.com is specified in Section 1.6 of the OpenSSH Protocol Specification (https://cvsweb.openbsd.org/cgibin/cvsweb/src/usr.bin/ssh/PROTOCOL?rev=1.31).

The TSF shall ensure that the SSH protocol implementation supports the FCS SSHC EXT.1.2

following authentication methods as described in RFC 4252: public keybased, [selection: password-based, no other method].

FCS\_SSHC\_EXT.1.3 The TSF shall ensure that, as described in RFC 4253, packets greater

than [assignment: number of bytes] bytes in an SSH transport

connection are dropped.

Application Note 179

RFC 4253 provides for the acceptance of "large packets" with the caveat that the packets should be of "reasonable length" or dropped. The assignment should be filled in by the ST author with the maximum packet size accepted, thus defining "reasonable length" for the TOE.

- FCS\_SSHC\_EXT.1.4 The TSF shall ensure that the SSH transport implementation uses the following encryption algorithms and rejects all other encryption algorithms: [assignment: list of encryption algorithms].
- FCS\_SSHC\_EXT.1.5 The TSF shall ensure that the SSH public-key based authentication implementation uses [selection: ssh-rsa, rsa-sha2-256, rsa-sha2-512, ecdsa-sha2-nistp256, x509v3-ssh-rsa, ecdsa-sha2-nistp384, ecdsa-sha2-nistp521, x509v3-ecdsa-sha2-nistp256, x509v3-ecdsa-sha2-nistp521, x509v3-ecdsa-sha2-nistp521, x509v3-rsa2048-sha256] as its public key algorithm(s) and rejects all other public key algorithms
- FCS\_SSHC\_EXT.1.6 The TSF shall ensure that the SSH transport implementation uses [assignment: list of data integrity MAC algorithms] as its data integrity MAC algorithm(s).
- FCS\_SSHC\_EXT.1.7 The TSF shall ensure that [assignment: list of key exchange methods] are the only allowed key exchange methods used for the SSH protocol.
- FCS\_SSHC\_EXT.1.8 The TSF shall ensure that within SSH connections the same session keys are used for a threshold of no longer than one hour, and no more than one gigabyte of transmitted data. After either of the thresholds are reached a rekey needs to be performed.

#### Application Note 180

This SFR defines two thresholds - one for the maximum time span the same session keys can be used and the other one for the maximum amount of data that can be transmitted using the same session keys. Both thresholds need to be implemented and a rekey needs to be performed on whichever threshold is reached first. For the maximum transmitted data threshold, the total incoming and outgoing data needs to be counted. The rekey applies to all session keys (encryption, integrity protection) for incoming and outgoing traffic.

It is acceptable for a TOE to implement lower thresholds than the maximum values defined in the SFR.

For any configurable threshold related to this requirement the guidance documentation needs to specify how the threshold can be configured. The allowed values must either be specified in the guidance documentation and must be lower or equal to the thresholds specified in this SFR or the TOE must not accept values beyond the thresholds specified in this SFR.

FCS\_SSHC\_EXT.1.9 The TSF shall ensure that the SSH client authenticates the identity of the SSH server using a local database associating each host name with its corresponding public key or [selection: a list of trusted certification authorities, no other methods] as described in RFC 4251 section 4.1.

#### Application Note 181

The list of trusted certification authorities can only be selected if x509v3-ssh-rsa, x509v3-ecdsa-sha2-nistp256, x509v3-ecdsa-sha2-nistp384, x509v3-ecdsa-sha2-nistp521 or x509v3-rsa2048-sha256 are selected in FCS\_SSHC\_EXT.1.5.

## FCS SSHS EXT.1 SSH Server Protocol

## **Family Behaviour**

The component in this family addresses the ability for a server to offer SSH to protect data between a client and the server using the SSH protocol.

### Component levelling



FCS SSHS EXT.1 SSH Server requires that the server side of SSH be implemented as specified.

Management: FCS\_SSHS\_EXT.1

The following actions could be considered for the management functions in FMT:

There are no management activities foreseen.

Audit: FCS SSHS EXT.1

The following actions should be considered for audit if FAU\_GEN Security audit data generation is included in the PP/ST:

- a) Failure of SSH session establishment
- b) SSH session establishment
- c) SSH session termination

#### FCS SSHS EXT.1 SSH Server Protocol

Hierarchical to: No other components

Dependencies: FCS\_CKM.1Cryptographic Key Generation

FCS CKM.2 Cryptographic Key Establishment

FCS COP.1/DataEncryption Cryptographic operation (AES Data

encryption/decryption)

FCS COP.1/SigGen Cryptographic operation (Signature Generation and

Verification)

FCS\_COP.1/Hash Cryptographic operation (Hash Algorithm) FCS\_COP.1/KeyedHash Cryptographic operation (Keyed Hash

Algorithm)

FCS RBG EXT.1 Random Bit Generation

FCS\_SSHS\_EXT.1.1 The TSF shall implement the SSH protocol that complies with RFC(s)

[selection: 4251, 4252, 4253, 4254, 5647, 5656, 6187, 6668, 8332].

Application Note 182

The ST author selects which of the RFCs to which conformance is being claimed. Note that these need to be consistent with selections in later elements of this component (e.g., cryptographic algorithms permitted). RFC 4253 indicates that certain cryptographic algorithms are "REQUIRED". This means that the implementation must include support, not that the algorithms must be enabled

for use. Ensuring that algorithms indicated as "REQUIRED" but not listed in the later elements of this component are implemented is out of scope of the evaluation activity for this requirement.

RFC 5647 only applies to the RFC compliant implementation of GCM; a TOE that only implements the "@openssh.com" variant of GCM should not select 5647. aes\*-gcm@openssh.com is specified in Section 1.6 of the OpenSSH Protocol Specification (https://cvsweb.openbsd.org/cgi-bin/cvsweb/src/usr.bin/ssh/PROTOCOL?rev=1.31).

- FCS\_SSHS\_EXT.1.2 The TSF shall ensure that the SSH protocol implementation supports the following authentication methods as described in RFC 4252: public keybased, password-based.
- FCS\_SSHS\_EXT.1.3 The TSF shall ensure that, as described in RFC 4253, packets greater than [assignment: number of bytes] bytes in an SSH transport connection are dropped.

#### Application Note 183

RFC 4253 provides for the acceptance of "large packets" with the caveat that the packets should be of "reasonable length" or dropped. The assignment should be filled in by the ST author with the maximum packet size accepted, thus defining "reasonable length" for the TOE.

- FCS\_SSHS\_EXT.1.4 The TSF shall ensure that the SSH transport implementation uses the following encryption algorithms and rejects all other encryption algorithms: [assignment: encryption algorithms].
- FCS\_SSHS\_EXT.1.5 The TSF shall ensure that the SSH public-key based authentication implementation uses [selection: ssh-rsa, rsa-sha2-256, rsa-sha2-512, ecdsa-sha2-nistp256, x509v3-ssh-rsa, ecdsa-sha2-nistp384, ecdsa-sha2-nistp521, x509v3-ecdsa-sha2-nistp256, x509v3-ecdsa-sha2-nistp521, x509v3-rsa2048-sha2-6] as its public key algorithm(s) and rejects all other public key algorithms.
- FCS\_SSHS\_EXT.1.6 The TSF shall ensure that the SSH transport implementation uses [assignment: list of MAC algorithms] as its MAC algorithm(s) and rejects all other MAC algorithm(s).
- FCS\_SSHS\_EXT.1.7 The TSF shall ensure that [assignment: list of key exchange methods] are the only allowed key exchange methods used for the SSH protocol.
- FCS\_SSHS\_EXT.1.8 The TSF shall ensure that within SSH connections the same session keys are used for a threshold of no longer than one hour, and no more than one gigabyte of transmitted data. After either of the thresholds are reached a rekey needs to be performed.

## Application Note 184

This SFR defines two thresholds - one for the maximum time span the same session keys can be used and the other one for the maximum amount of data that can be transmitted using the same session keys. Both thresholds need to be implemented and a rekey needs to be performed on whichever threshold is reached first. For the maximum transmitted data threshold, the total incoming and outgoing data needs to be counted. The rekey applies to all session keys (encryption, integrity protection) for incoming and outgoing traffic.

It is acceptable for a TOE to implement lower thresholds than the maximum values defined in the SFR.

For any configurable threshold related to this requirement the guidance documentation needs to specify how the threshold can be configured. The allowed values must either be specified in the

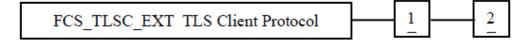
guidance documentation and must be lower or equal to the thresholds specified in this SFR or the TOE must not accept values beyond the thresholds specified in this SFR.

## FCS\_TLSC\_EXT TLS Client Protocol

#### **Family Behaviour**

The component in this family addresses the ability for a client to use TLS to protect data between the client and a server using the TLS protocol.

#### Component levelling



FCS\_TLSC\_EXT.1 TLS Client requires that the client side of TLS be implemented as specified.

FCS\_TLSC\_EXT.2 TLS Client requires that the client side of the TLS implementation include mutual authentication.

Management: FCS\_TLSC\_EXT.1, FCS\_TLSC\_EXT.2

The following actions could be considered for the management functions in FMT:

a) There are no management activities foreseen.

Audit: FCS\_TLSC\_EXT.1, FCS\_TLSC\_EXT.2

The following actions should be considered for audit if FAU\_GEN Security audit data generation is included in the PP/ST:

- a) Failure of TLS session establishment
- b) TLS session establishment
- TLS session termination

#### FCS TLSC EXT.1 TLS Client Protocol

Hierarchical to: No other components

Dependencies: FCS\_CKM. 1 Cryptographic Key Generation

FCS\_CKM.2 Cryptographic Key Establishment

FCS COP.1/DataEncryption Cryptographic operation (AES Data

encryption/decryption)

FCS\_COP.1/SigGen Cryptographic operation (Signature Generation and

Verification)

FCS\_COP.1/Hash Cryptographic operation (Hash Algorithm) FCS\_COP.1/KeyedHash Cryptographic operation (Keyed Hash

Algorithm)

FCS RBG EXT.1 Random Bit Generation

FCS\_TLSC\_EXT.1.1 The TSF shall implement [selection: TLS 1.2 (RFC 5246), TLS 1.1 (RFC 4346)] and reject all other TLS and SSL versions. The TLS implementation will support the following ciphersuites:

 [assignment: list of optional ciphersuites and reference to RFC in which each is defined].

Application Note 185

The ciphersuites to be tested in the evaluated configuration are limited by this requirement.

FCS\_TLSC\_EXT.1.2 The TSF shall verify that the presented identifier matches the reference identifier per RFC 6125 section 6.

Application Note 186

The rules for verification of identify are described in Section 6 of RFC 6125. The reference identifier is established by the user (e.g. entering a URL into a web browser or clicking a link), by configuration (e.g. configuring the name of a mail server or authentication server), or by an application (e.g. a parameter of an API) depending on the application service. Based on a singular reference identifier's source domain and application service type (e.g. HTTP, SIP, LDAP), the client establishes all reference identifiers which are acceptable, such as a Common Name for the Subject Name field of the certificate and a (case-insensitive) DNS name, URI name, and Service Name for the Subject Alternative Name field. The client then compares this list of all acceptable reference identifiers to the presented identifiers in the TLS server's certificate.

The preferred method for verification is the Subject Alternative Name using DNS names, URI names, or Service Names. Verification using the Common Name is required for the purposes of backwards compatibility. Additionally, support for use of IP addresses in the Subject Name or Subject Alternative name is discouraged as against best practices but may be implemented. Finally, the client should avoid constructing reference identifiers using wildcards. However, if the presented identifiers include wildcards, the client must follow the best practices regarding matching; these best practices are captured in the evaluation activity.

FCS\_TLSC\_EXT.1.3 When establishing a trusted channel, by default the TSF shall not establish a trusted channel if the server certificate is invalid. The TSF shall also [selection:

- Not implement any administrator override mechanism
- require administrator authorization to establish the connection if the TSF fails to [selection: match the reference identifier, validate certificate path, validate expiration date, determine the revocation status] of the presented server certificate

].

Application Note 187

"Revocation status" refers to a OCSP or CRL response that indicates the presented certificate is invalid. Inability to make a connection to determine validity shall be handled as specified in FIA X509 EXT.2.2.

If TLS is selected in FTP\_ITC then certificate validity is tested in accordance with testing performed for FIA\_X509\_EXT.1/Rev.

If TLS is selected in FPT\_ITT, then certificate validity is tested in accordance with testing performed for FIA\_X509\_EXT.1/ITT.

FCS TLSC EXT.1.4

The TSF shall [selection: not present the Supported Elliptic Curves Extension, present the Supported Elliptic Curves Extension with the following NIST curves: [selection: secp256r1, secp384r1, secp521r1] and no other curves] in the Client Hello.

Application Note 188

If ciphersuites with elliptic curves were selected in FCS\_TLSC\_EXT.1.1, a selection of one or more curves is required. If no ciphersuites with elliptic curves were selected in FCS\_TLS\_EXT.1.1, then "not present the Supported Elliptic Curves Extension" should be selected.

This requirement limits the elliptic curves allowed for authentication and key agreement to the NIST curves from FCS\_COP.1/SigGen and FCS\_CKM.1 and FCS\_CKM.2. This extension is required for clients supporting Elliptic Curve ciphersuites.

## FCS\_TLSC\_EXT.2 TLS Client Protocol with Authentication

Hierarchical to: FCS\_TLSC\_EXT.1 TLS Client Protocol

Dependencies: FCS\_CKM.1Cryptographic Key Generation

FCS\_CKM.2 Cryptographic Key Establishment

FCS\_COP.1/DataEncryption Cryptographic operation (AES Data

encryption/decryption)

FCS\_COP.1/SigGen Cryptographic operation (Signature Generation and

Verification)

FCS\_COP.1/Hash Cryptographic operation (Hash Algorithm)
FCS\_COP.1/KeyedHash Cryptographic operation (Keyed Hash

Algorithm)

FCS\_RBG\_EXT.1 Random Bit Generation

FCS TLSC EXT.2.1

The TSF shall implement [selection: TLS 1.2 (RFC 5246), TLS 1.1 (RFC 4346)] and reject all other TLS and SSL versions. The TLS implementation will support the following ciphersuites:

• [assignment: list of optional ciphersuites and reference to RFC in which each is defined].

Application Note 189

The ciphersuites to be tested in the evaluated configuration are limited by this requirement.

FCS\_TLSC\_EXT.2.2 The TSF shall verify that the presented identifier matches the reference identifier per RFC 6125 section 6.

Application Note 190

The rules for verification of identify are described in Section 6 of RFC 6125. The reference identifier is established by the user (e.g. entering a URL into a web browser or clicking a link), by configuration (e.g. configuring the name of a mail server or authentication server), or by an application (e.g. a parameter of an API) depending on the application service. Based on a singular reference identifier's source domain and application service type (e.g. HTTP, SIP, LDAP), the client establishes all reference identifiers which are acceptable, such as a Common Name for the Subject Name field of the certificate and a (case-insensitive) DNS name, URI name, and Service Name for the Subject Alternative Name field. The client then compares this list of all acceptable reference identifiers to the presented identifiers in the TLS server's certificate.

The preferred method for verification is the Subject Alternative Name using DNS names, URI names, or Service Names. Verification using the Common Name is required for the purposes of

backwards compatibility. Additionally, support for use of IP addresses in the Subject Name or Subject Alternative name is discouraged as against best practices but may be implemented. Finally, the client should avoid constructing reference identifiers using wildcards. However, if the presented identifiers include wildcards, the client must follow the best practices regarding matching; these best practices are captured in the evaluation activity.

FCS\_TLSC\_EXT.2.3

When establishing a trusted channel, by default the TSF shall not establish a trusted channel if the server certificate is invalid. The TSF shall also [selection:

- Not implement any administrator override mechanism
- require administrator authorization to establish the connection if the TSF fails to [selection: match the reference identifier, validate certificate path, validate expiration date, determine the revocation status] of the presented server certificate

].

#### **Application Note 191**

"Revocation status" refers to a OCSP or CRL response that indicates the presented certificate is invalid. Inability to make a connection to determine validity shall be handled as specified in FIA\_X509\_EXT.2.2.

If TLS is selected in FTP\_ITC then certificate validity is tested in accordance with testing performed for FIA X509 EXT.1/Rev.

If TLS is selected in FPT\_ITT, then certificate validity is tested in accordance with testing performed for FIA X509 EXT.1/ITT.

FCS\_TLSC\_EXT.2.4

The TSF shall [selection: not present the Supported Elliptic Curves Extension, present the Supported Elliptic Curves Extension with the following NIST curves: [selection: secp256r1, secp384r1, secp521r1] and no other curves] in the Client Hello.

#### Application Note 192

If ciphersuites with elliptic curves were selected in FCS\_TLSC\_EXT.1.1, a selection of one or more curves is required. If no ciphersuites with elliptic curves were selected in FCS\_TLS\_EXT.1.1, then "not present the Supported Elliptic Curves Extension" should be selected.

This requirement limits the elliptic curves allowed for authentication and key agreement to the NIST curves from FCS\_COP.1/SigGen and FCS\_CKM.1 and FCS\_CKM.2. This extension is required for clients supporting Elliptic Curve ciphersuites.

FCS TLSC EXT.2.5 The TSF shall support mutual authentication using X.509v3 certificates.

#### Application Note 193

The use of X.509v3 certificates for TLS is addressed in FIA\_X509\_EXT.2.1. This requirement adds that this use must include the client must be capable of presenting a certificate to a TLS server for TLS mutual authentication.

## FCS\_TLSS\_EXT TLS Server Protocol

The component in this family addresses the ability for a server to use TLS to protect data between a client and the server using the TLS protocol.

## Component levelling



FCS TLSS EXT.1 TLS Server requires that the server side of TLS be implemented as specified.

FCS TLSS EXT.2: TLS Server requires the mutual authentication be included in the TLS implementation.

Management: FCS TLSS EXT.1, FCS TLSS EXT.2

The following actions could be considered for the management functions in FMT:

There are no management activities foreseen. a)

Audit: FCS TLSS EXT.1, FCS TLSS EXT.2

The following actions should be considered for audit if FAU\_GEN Security audit data generation is included in the PP/ST:

- Failure of TLS session establishment a)
- b) TLS session establishment
- c) TLS session termination

#### FCS\_TLSS\_EXT.1 **TLS Server Protocol**

Hierarchical to: No other components

FCS\_CKM.1 Cryptographic Key Generation Dependencies:

FCS CKM.2 Cryptographic Key Establishment

FCS\_COP.1/DataEncryption Cryptographic operation (AES Data

encryption/decryption)

FCS COP.1/SigGen Cryptographic operation (Signature Generation and

Verification)

FCS COP.1/Hash Cryptographic operation (Hash Algorithm) FCS COP.1/KeyedHash Cryptographic operation (Keyed Hash

Algorithm)

FCS RBG EXT.1 Random Bit Generation

FCS TLSS EXT.1.1 The TSF shall implement [selection: TLS 1.2 (RFC 5246), TLS 1.1 (RFC

4346)] and reject all other TLS and SSL versions. The TLS

implementation will support the following ciphersuites:

[assignment: list of optional ciphersuites and reference to RFC in which each is defined].

Application Note 194

The ciphersuites to be tested in the evaluated configuration are limited by this requirement.

FCS\_TLSS\_EXT.1.2 The TSF shall deny connections from clients requesting SSL 2.0, SSL 3.0, TLS 1.0 and [selection: TLS 1.1, TLS 1.2, none].

Application Note 195

All SSL versions and TLS v1.0 are denied. Any TLS versions not selected in FCS\_TLSS\_EXT.1.1 should be selected here. (If "none" is the selection for this element then the ST author may omit the words "and none".)

FCS TLSS EXT.1.3

The TSF shall [selection: perform RSA key establishment with key size [selection: 2048 bits, 3072 bits, 4096 bits]; generate EC Diffie-Hellman parameters over NIST curves [selection: secp256r1, secp384r1, secp521r1] and no other curves; generate Diffie-Hellman parameters of size [selection: 2048 bits, 3072 bits]].

Application Note 196

The assignments will be filled in based on the assignments performed in FCS\_TLSS\_EXT.1.1.

## FCS\_TLSS\_EXT.2 TLS Server Protocol with mutual authentication

Hierarchical to: FCS\_TLSS\_EXT.1 TLS Server Protocol

Dependencies: FCS CKM.1 Cryptographic Key Generation

FCS\_CKM.2 Cryptographic Key Establishment

FCS\_COP.1/DataEncryption Cryptographic operation (AES Data

encryption/decryption)

FCS COP.1/SigGen Cryptographic operation (Signature Generation and

Verification)

FCS\_COP.1/Hash Cryptographic operation (Hash Algorithm) FCS\_COP.1/KeyedHash Cryptographic operation (Keyed Hash

Algorithm)

FCS\_RBG\_EXT.1 Random Bit Generation

FCS TLSS EXT.2.1

The TSF shall implement [selection: TLS 1.2 (RFC 5246), TLS 1.1 (RFC 4346)] and reject all other TLS and SSL versions. The TLS implementation will support the following ciphersuites:

• [assignment: list of optional ciphersuites and reference to RFC in which each is defined].

Application Note 197

The ciphersuites to be tested in the evaluated configuration are limited by this requirement.

FCS\_TLSS\_EXT.2.2 The TSF shall deny connections from clients requesting SSL 2.0, SSL 3.0, TLS 1.0 and [selection: TLS 1.1, TLS 1.2, none].

Application Note 198

All SSL versions and TLS v1.0 are denied. Any TLS versions not selected in FCS\_TLSS\_EXT.1.1 should be selected here. (If "none" is the selection for this element then the ST author may omit the words "and none".)

FCS\_TLSS\_EXT.2.3 The TSF shall [selection: perform RSA key establishment with key size

[selection: 2048 bits, 3072 bits, 4096 bits]; generate EC Diffie-Hellman parameters over NIST curves [selection: secp256r1, secp384r1,

secp521r1] and no other curves; generate Diffie-Hellman parameters of size [selection: 2048 bits, 3072 bits]].

#### Application Note 199

The assignments will be filled in based on the assignments performed in FCS\_TLSS\_EXT.2.1.

FCS\_TLSS\_EXT.2.4 The TSF shall support mutual authentication of TLS clients using X.509v3 certificates.

#### Application Note 200

The use of X.509v3 certificates for TLS is addressed in FIA\_X509\_EXT.2.1. This requirement adds that this use must include support for client-side certificates for TLS mutual authentication.

FCS\_TLSS\_EXT.2.5 When establishing a trusted channel, by default the TSF shall not establish a trusted channel if the client certificate is invalid. The TSF shall also [selection:

- Not implement any administrator override mechanism
- require administrator authorization to establish the connection if the TSF fails to [selection: match the reference identifier, validate certificate path, validate expiration date, determine the revocation status] of the presented client certificate

].

#### **Application Note 201**

"Revocation status" refers to a OCSP or CRL response that indicates the presented certificate is invalid. Inability to make a connection to determine validity shall be handled as specified in FIA X509 EXT.2.2.

If TLS is selected in FTP\_ITC then certificate validity is tested in accordance with testing performed for FIA X509 EXT.1/Rev.

If TLS is selected in FPT\_ITT, then certificate validity is tested in accordance with testing performed for FIA\_X509\_EXT.1/ITT.

FCS\_TLSS\_EXT.2.6 The TSF shall not establish a trusted channel if the distinguished name (DN) or Subject Alternative Name (SAN) contained in a certificate does not match the expected identifier for the client.

#### Application Note 202

This requirement only applies to those TOEs performing mutually-authenticated TLS (FCS\_TLSS\_EXT.2.4). The peer identifier may be in the Subject field or the Subject Alternative Name extension of the certificate. The expected identifier may either be configured, may be compared to the Domain Name, IP address, username, or email address used by the peer, or may be passed to a directory server for comparison.

# Identification and Authentication (FIA)

## Password Management (FIA\_PMG\_EXT)

The TOE defines the attributes of passwords used by administrative users to ensure that strong passwords and passphrases can be chosen and maintained.

## Component levelling



FIA\_PMG\_EXT.1 Password management requires the TSF to support passwords with varying composition requirements, minimum lengths, maximum lifetime, and similarity constraints.

Management: FIA\_PMG\_EXT.1

No management functions.

Audit: FIA\_PMG\_EXT.1

No specific audit requirements.

## **FIA PMG EXT.1 Password Management**

## FIA\_PMG\_EXT.1 Password Management

Hierarchical to: No other components.

Dependencies: No other components.

FIA\_PMG\_EXT.1.1

The TSF shall provide the following password management capabilities for administrative passwords:

- a) Passwords shall be able to be composed of any combination of upper and lower case letters, numbers, and the following special characters: [selection: "!", "@", "#", "\$", "%", "A", "&", "\*", "(", ")", [assignment: other characters]];
- b) Minimum password length shall be configurable to between [assignment: minimum number of characters supported by the TOE] and [assignment: number of characters greater than or equal to 15] characters.

#### **Application Note 203**

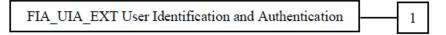
The ST author selects the special characters that are supported by the TOE. They may optionally list additional special characters supported using the assignment. "Administrative passwords" refers to passwords used by Administrators at the local console, over protocols that support passwords, such as SSH and HTTPS, or to grant configuration data that supports other SFRs in the Security Target.

The second assignment should be configured with the largest minimum password length the Security Administrator can configure.

# **User Identification and Authentication (FIA UIA EXT)**

The TSF allows certain specified actions before the non-TOE entity goes through the identification and authentication process.

## Component levelling



FIA\_UIA\_EXT.1 User Identification and Authentication requires Administrators (including remote Administrators) to be identified and authenticated by the TOE, providing assurance for that end of the communication path. It also ensures that every user is identified and authenticated before the TOE performs any mediated functions

Management: FIA UIA EXT.1

The following actions could be considered for the management functions in FMT:

a) Ability to configure the list of TOE services available before an entity is identified and authenticated

Audit: FIA\_UIA\_EXT.N

The following actions should be auditable if FAU\_GEN Security audit data generation is included in the PP/ST:

- a) All use of the identification and authentication mechanism
- b) Provided user identity, origin of the attempt (e.g. IP address)

## FIA\_UIA\_EXT.1 User Identification and Authentication

## FIA UIA EXT.1 User Identification and Authentication

Hierarchical to: No other components.

Dependencies: FTA TAB.1 Default TOE Access Banners

FIA\_UIA\_EXT.1.1 The TSF shall allow the following actions prior to requiring the non-TOE entity to initiate the identification and authentication process:

- Display the warning banner in accordance with FTA TAB.1:
- [selection: no other actions, automated generation of cryptographic keys, [assignment: list of services, actions performed by the TSF in response to non-TOE requests]].

# FIA\_UIA\_EXT.1.2 The TSF shall require each administrative user to be successfully identified and authenticated before allowing any other TSF-mediated actions on behalf of that administrative user.

#### Application Note 204

This requirement applies to users (Administrators and external IT entities) of services available from the TOE directly, and not services available by connecting through the TOE. While it should be the case that few or no services are available to external entities prior to identification and authentication, if there are some available (perhaps ICMP echo) these should be listed in the

assignment statement; if automated generation of cryptographic keys is supported without administrator authentication, the option "automated generation of cryptographic keys" should be selected; otherwise "no other actions" should be selected.

Authentication can be password-based through the local console or through a protocol that supports passwords (such as SSH), or be certificate based (such as SSH, TLS).

For communications with external IT entities (an audit server, for instance), such connections must be performed in accordance with FTP\_ITC.1, whose protocols perform identification and authentication. This means that such communications (e.g., establishing the IPsec connection to the authentication server) would not have to be specified in the assignment, since establishing the connection "counts" as initiating the identification and authentication process.

According to the application note for FMT\_SMR.2, for distributed TOEs at least one TOE component has to support the authentication of Security Administrators according to FIA\_UIA\_EXT.1 and FIA\_UAU\_EXT.2 but not necessarily all TOE components. In case not all TOE components support this way of authentication for Security Administrators the TSS shall describe how Security Administrators are authenticated and identified.

## User authentication (FIA\_UAU\_EXT)

#### **Family Behaviour**

Provides for a locally based administrative user authentication mechanism

## Component levelling

FIA\_UAU\_EXT Password-based Authentication Mechanism 2

FIA\_UAU\_EXT.2 The password-based authentication mechanism provides administrative users a locally based authentication mechanism.

Management: FIA\_UAU\_EXT.2

The following actions could be considered for the management functions in FMT:

a) None

Audit: FIA\_UAU\_EXT.2

The following actions should be auditable if FAU\_GEN Security audit data generation is included in the PP/ST:

a) Minimal: All use of the authentication mechanism

## FIA\_UAU\_EXT.2 Password-based Authentication Mechanism

#### FIA\_UAU\_EXT.2 Password-based Authentication Mechanism

Hierarchical to: No other components.

Dependencies: No other components.

FIA UAU EXT.2.1

The TSF shall provide a local password-based authentication mechanism, [selection: [assignment: other authentication mechanism(s)], no other authentication mechanism] to perform local administrative user authentication.

#### **Application Note 205**

The assignment should be used to identify any additional local authentication mechanisms supported. Local authentication mechanisms are defined as those that occur through the local console; remote administrative sessions (and their associated authentication mechanisms) are specified in FTP TRP.1/Admin.

According to the application note for FMT\_SMR.2, for distributed TOEs at least one TOE component has to support the authentication of Security Administrators according to FIA\_UIA\_EXT.1 and FIA\_UAU\_EXT.2 but not necessarily all TOE components. In case not all TOE components support this way of authentication for Security Administrators the TSS shall describe how Security Administrators are authenticated and identified.

## Authentication using X.509 certificates (FIA X509 EXT)

#### Family Behaviour

This family defines the behaviour, management, and use of X.509 certificates for functions to be performed by the TSF. Components in this family require validation of certificates according to a specified set of rules, use of certificates for authentication for protocols and integrity verification, and the generation of certificate requests.

## Component levelling



FIA\_X509\_EXT.1 X509 Certificate Validation, requires the TSF to check and validate certificates in accordance with the RFCs and rules specified in the component.

FIA\_X509\_EXT.2 X509 Certificate Authentication, requires the TSF to use certificates to authenticate peers in protocols that support certificates, as well as for integrity verification and potentially other functions that require certificates.

FIA\_X509\_EXT.3 X509 Certificate Requests, requires the TSF to be able to generate Certificate Request Messages and validate responses.

Management: FIA X509 EXT.1, FIA X509 EXT.2, FIA X509 EXT.3

The following actions could be considered for the management functions in FMT:

- a) Remove imported X.509v3 certificates
- Approve import and removal of X.509v3 certificates

c) Initiate certificate requests

Audit: FIA\_X509\_EXT.1, FIA\_X509\_EXT.2, FIA\_X509\_EXT.3

The following actions should be auditable if FAU\_GEN Security audit data generation is included in the PP/ST:

a) Minimal: No specific audit requirements are specified.

## FIA\_X509\_EXT.1 X.509 Certificate Validation

## FIA\_X509\_EXT.1 X.509 Certificate Validation

Hierarchical to: No other components

Dependencies: FIA X509 EXT.2 X.509 Certificate Authentication

FIA X509 EXT.1.1 The TSF shall validate certificates in accordance with the following rules:

- RFC 5280 certificate validation and certification path validation.
- The certification path must terminate with a trusted CA certificate designated as a trust anchor.
- The TSF shall validate a certification path by ensuring that all CA certificates in the certification path contain the basicConstraints extension with the CA flag set to TRUE.
- The TSF shall validate the revocation status of the certificate using [selection: the Online Certificate Status Protocol (OCSP) as specified in RFC 6960, a Certificate Revocation List (CRL) as specified in RFC 5280 Section 6.3, Certificate Revocation List (CRL) as specified in RFC 5759 Section 5, no revocation method]
- The TSF shall validate the extendedKeyUsage field according to the following rules: [assignment: rules that govern contents of the extendedKeyUsage field that need to be verified].

#### Application Note 206

FIA\_X509\_EXT.1.1 lists the rules for validating certificates. The ST author selects whether revocation status is verified using OCSP or CRLs. If the TOE is distributed and X.509 based authentication is being used to authenticate the protocol selected in FPT\_ITT.1, certificate revocation checking is optional. It is optional because there are additional requirements surrounding the enabling and disabling of the FPT\_ITT channel defined in FCO\_CPC\_EXT.1. If revocation is not supported the ST author selects no revocation method. The ST author fills in the assignment with rules that may apply to other requirements in the ST. For instance, if a protocol such as TLS that uses certificates is specified in the ST, then certain values for the extendedKeyUsage field (e.g., "Server Authentication Purpose") could be specified.

FIA\_X509\_EXT.1.2 The TSF shall only treat a certificate as a CA certificate if the basicConstraints extension is present and the CA flag is set to TRUE.

#### Application Note 207

This requirement applies to certificates that are used and processed by the TSF and restricts the certificates that may be added as trusted CA certificates.

## FIA X509 EXT.2 X509 Certificate Authentication

FIA X509 EXT.2 X.509 Certificate Authentication

Hierarchical to: No other components

Dependencies: FIA X509 EXT.1 X.509 Certificate Validation

FIA X509 EXT.2.1 The TSF shall use X.509v3 certificates as defined by RFC 5280 to

support authentication for [selection: DTLS, HTTPS, IPsec, TLS, SSH, [assignment: other protocols], no protocols], and [selection: code signing for system software updates, code signing for integrity verification.

[assignment: other uses], no additional uses].

#### Application Note 208

If the TOE specifies the implementation of communications protocols that perform peer authentication using certificates, the ST author either selects or assigns the protocols that are specified; otherwise, they select "no protocols". Protocols that do not use X.509 based peer authentication include SSH, where ssh-rsa, ecdsa-sha2-nistp256, ecdsa-sha2-nistp384, and/or ecdsa-sha2-nistp521 are selected. The TOE may also use certificates for other purposes; the second selection and assignment are used to specify these cases.

FIA\_X509\_EXT.2.2 When the TSF cannot establish a connection to determine the validity of

a certificate, the TSF shall [selection: allow the Administrator to choose whether to accept the certificate in these cases, accept the certificate.

not accept the certificate].

#### Application Note 209

Often a connection must be established to check the revocation status of a certificate - either to download a CRL or to perform a lookup using OCSP. The selection is used to describe the behaviour in the event that such a connection cannot be established (for example, due to a network error). If the TOE has determined the certificate valid according to all other rules in FIA\_X509\_EXT.1, the behaviour indicated in the selection determines the validity. The TOE must not accept the certificate if it fails any of the other validation rules in FIA\_X509\_EXT.1. If the Administrator-configured option is selected by the ST Author, the ST Author also selects the corresponding function in FMT\_SMF.1.

If the TOE is distributed and FIA\_X509\_EXT.1/ITT is selected, then certificate revocation checking is optional. This is due to additional authorization actions being performed in the enabling and disabling of the intra-TOE trusted channel as defined in FCO\_CPC\_EXT.1. In this case, a connection is not required to determine certificate validity and this SFR is trivially satisfied.

## FIA\_X509\_EXT.3 X.509 Certificate Requests

FIA\_X509\_EXT.3 X.509 Certificate Requests

Hierarchical to: No other components

Dependencies: FCS CKM.1 Cryptographic Key Generation

FIA X509 EXT.1 X.509 Certificate Validation

FIA\_X509\_EXT.3.1 The TSF shall generate a Certificate Request as specified by RFC 2986

and be able to provide the following information in the request: public key

and [selection: device-specific information, Common Name, Organization, Organizational Unit, Country, [assignment: other

information]].

FIA X509 EXT.3.2 The TSF shall validate the chain of certificates from the Root CA upon

receiving the CA Certificate Response.

## **Protection of the TSF (FPT)**

## Protection of TSF Data (FPT\_SKP\_EXT)

## Family Behaviour

Components in this family address the requirements for managing and protecting TSF data, such as cryptographic keys. This is a new family modelled after the FPT PTD Class.

## Component levelling

FPT\_SKP\_EXT.1 Protection of TSF Data (for reading all symmetric keys), requires preventing symmetric keys from being read by any user or subject. It is the only component of this family.

Management: FPT\_SKP\_EXT.1

The following actions could be considered for the management functions in FMT:

a) There are no management activities foreseen.

Audit: FPT\_SKP\_EXT.1

The following actions should be auditable if FAU\_GEN Security audit data generation is included in the PP/ST:

a) There are no auditable events foreseen.

## FPT\_SKP\_EXT.1 Protection of TSF Data (for reading of all symmetric keys)

FPT\_SKP\_EXT.1 Protection of TSF Data (for reading of all symmetric keys)

Hierarchical to: No other components.

Dependencies: No other components.

FPT SKP EXT.1.1 The TSF shall prevent reading of all pre-shared keys, symmetric keys,

and private keys.

Application Note 210

The intent of this requirement is for the device to protect keys, key material, and authentication credentials from unauthorized disclosure. This data should only be accessed for the purposes of their assigned security functionality, and there is no need for them to be displayed/accessed at any other time. This requirement does not prevent the device from providing indication that these exist, are in use, or are still valid. It does, however, restrict the reading of the values outright.

## Protection of Administrator Passwords (FPT\_APW\_EXT)

## FPT\_APW\_EXT.1 Protection of Administrator Passwords

## **Family Behaviour**

Components in this family ensure that the TSF will protect plaintext credential data such as passwords from unauthorized disclosure.

## **Component levelling**



FPT\_APW\_EXT.1 Protection of Administrator passwords requires that the TSF prevent plaintext credential data from being read by any user or subject.

Management: FPT APW EXT.1

The following actions could be considered for the management functions in FMT:

a) No management functions.

Audit: FPT APW EXT.1

The following actions should be auditable if FAU\_GEN Security audit data generation is included in the PP/ST:

a) No audit necessary.

#### FPT APW EXT.1 Protection of Administrator Passwords

Hierarchical to: No other components

Dependencies: No other components.

FPT\_APW\_EXT.1.1 The TSF shall store passwords in non-plaintext form.

FPT\_APW\_EXT.1.2 The TSF shall prevent the reading of plaintext passwords.

**Application Note 211** 

The intent of the requirement is that raw password authentication data is not stored in the clear, and that no user or Administrator is able to read the plaintext password through "normal" interfaces. An all-powerful Administrator could directly read memory to capture a password but is trusted not

to do so. Passwords should be obscured during entry on the local console in accordance with FIA\_UAU.7.

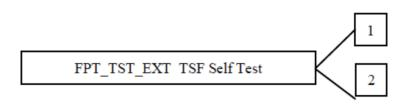
## TSF Self-Test (FPT\_TST\_EXT)

## FPT\_TST\_EXT.1 TSF Testing

#### **Family Behaviour**

Components in this family address the requirements for self-testing the TSF for selected correct operation.

## **Component levelling**



FPT\_TST\_EXT.1 TSF Self-Test requires a suite of self-tests to be run during initial start-up in order to demonstrate correct operation of the TSF.

FPT\_TST\_EXT.2 Self-tests based on certificates applies when using certificates as part of self-test, and requires that the self-test fails if a certificate is invalid.

Management: FPT\_TST\_EXT.1, FPT\_TST\_EXT.2

The following actions could be considered for the management functions in FMT:

a) No management functions.

Audit: FPT\_TST\_EXT.1, FPT\_TST\_EXT.2

The following actions should be considered for audit if FAU\_GEN Security audit data generation is included in the PP/ST:

- a) Indication that TSF self-test was completed
- b) Failure of self-test

## FPT\_TST\_EXT.1 TSF testing

Hierarchical to: No other components.

Dependencies: No other components.

FPT\_TST\_EXT.1.1 The TSF shall run a suite of the following self-tests [selection: during

initial start-up (on power on), periodically during normal operation, at the request of the authorised user, at the conditions [assignment: conditions

under which self-tests should occur]] to demonstrate the correct operation of the TSF; [assignment: list of self-tests run by the TSF].

#### Application Note 212

It is expected that self-tests are carried out during initial start-up (on power on). Other options should only be used if the developer can justify why they are not carried out during initial start-up. It is expected that at least self-tests for verification of the integrity of the firmware and software as well as for the correct operation of cryptographic functions necessary to fulfil the SFRs will be performed. If not all self-tests are performed during start-up multiple iterations of this SFR are used with the appropriate options selected. In future versions of this cPP the suite of self-tests will be required to contain at least mechanisms for measured boot including self-tests of the components which perform the measurement.

Non-distributed TOEs may internally consist of several components that contribute to enforcing SFRs. Self-testing shall cover all components that contribute to enforcing SFRs and verification of integrity shall cover all software that contributes to enforcing SFRs on all components.

For distributed TOEs all TOE components have to perform self-tests. This does not necessarily mean that each TOE component has to carry out the same self-tests: the ST describes the applicability of the selection (i.e. when self-tests are run) and the final assignment (i.e. which self-tests are carried out) to each TOE component.

#### Application Note 213

If certificates are used by the self-test mechanism (e.g. for verification of signatures for integrity verification), certificates are validated in accordance with FIA\_X509\_EXT.1 and should be selected in FIA\_X509\_EXT.2.1. Additionally, FPT\_TST\_EXT.2 must be included in the ST.

#### FPT TST EXT.2 Self-tests based on certificates

Hierarchical to: No other components.

Dependencies: No other components.

FPT TST EXT.2.1 The TSF shall fail self-testing if a certificate is used for self-tests and the

corresponding certificate is deemed invalid.

#### Application Note 214

Certificates may optionally be used for self-tests (FPT\_TST\_EXT.1.1). This element must be included in the ST if certificates are used for self-tests. If "code signing for integrity verification" is selected in FIA\_X509\_EXT.2.1, FPT\_TST\_EXT.2 must be included in the ST.

Validity is determined by the certification path and the expiration date. If the self-test is executed as part of TOE initialization (e.g. boot), there is no expectation of a revocation status check as the necessary functionality, configuration, or infrastructure required to perform such check might not be available.

# **Trusted Update (FPT TUD EXT)**

Components in this family address the requirements for updating the TOE firmware and/or software.

## **Component levelling**



FPT\_TUD\_EXT.1 Trusted Update requires management tools be provided to update the TOE firmware and software, including the ability to verify the updates prior to installation.

FPT\_TUD\_EXT.2 Trusted update based on certificates applies when using certificates as part of trusted update and requires that the update does not install if a certificate is invalid.

Management: FPT\_TUD\_EXT.1

The following actions could be considered for the management functions in FMT:

- a) Ability to update the TOE and to verify the updates
- b) Ability to update the TOE and to verify the updates using the digital signature capability (FCS\_COP.1/SigGen) and [selection: no other functions, [assignment: other cryptographic functions (or other functions) used to support the update capability]]
- c) Ability to update the TOE, and to verify the updates using [selection: digital signature, published hash, no other mechanism] capability prior to installing those updates

Audit: FPT TUD EXT.1, FPT TUD EXT.2

The following actions should be auditable if FAU\_GEN Security audit data generation is included in the PP/ST:

- a) Initiation of the update process.
- b) Any failure to verify the integrity of the update

#### FPT TUD EXT.1 Trusted Update

#### FPT TUD EXT.1 Trusted update

Hierarchical to: No other components

Dependencies: FCS COP.1/SigGen Cryptographic operation (for Cryptographic

Signature and Verification), or FCS\_COP.1/Hash Cryptographic

operation (for cryptographic hashing)

FPT\_TUD\_EXT.1.1 The TSF shall provide [assignment: Administrators] the ability to query

the currently executing version of the TOE firmware/software and

[selection: the most recently installed version of the TOE firmware/software; no other TOE firmware/software version].

Application Note 215

If a trusted update can be installed on the TOE with a delayed activation the version of both the currently executing image and the installed but inactive image must be provided. In this case the option 'the most recently installed version of the TOE firmware/software' needs to be chosen from the selection in FPT\_TUD\_EXT.1.1 and the TSS needs to describe how and when the inactive version becomes active. If all trusted updates become active as part of the installation process, only the currently executing version needs to be provided. In this case the option 'no other TOE firmware/software version' shall be chosen from the selection in FPT\_TUD\_EXT.1.1..

For a distributed TOE, the method of determining the installed versions on each component of the TOE is described in the operational guidance.

FPT TUD EXT.1.2

The TSF shall provide [assignment: Administrators] the ability to manually initiate updates to TOE firmware/software and [selection: support automatic checking for updates, support automatic updates, no other update mechanism].

#### **Application Note 216**

The selection in FPT\_TUD\_EXT.1.2 distinguishes the support of automatic checking for updates and support of automatic updates. The first option refers to a TOE that checks whether a new update is available, communicates this to the Administrator (e.g. through a message during an Administrator session, through log files) but requires some action by the Administrator to actually perform the update. The second option refers to a TOE that checks for updates and automatically installs them upon availability.

The TSS explains what actions are involved in the TOE support when using the "support automatic checking for updates" or "support automatic updates" selections.

When published hash values (see FPT\_TUD\_EXT.1.3) are used to protect the trusted update mechanism, the TOE must not automatically download the update file(s) together with the hash value (either integrated in the update file(s) or separately) and automatically install the update without any active authorization by the Security Administrator, even when the calculated hash value matches the published hash value. When using published hash values to protect the trusted update mechanism, the option "support of automatic updates" must not be used (automated checking for updates is permitted, though). The TOE may automatically download the update file(s) themselves but not to the hash value. For the published hash approach, it is intended that a Security Administrator is always required to give active authorisation for installation of an update (as described in more detail under FPT\_TUD\_EXT.1.3) below. Due to this, the type of update mechanism is regarded as "manually initiated update", even if the update file(s) may be downloaded automatically. A fully automated approach (without Security Administrator intervention) can only be used when "digital signature mechanism" is selected in FPT TUD EXT.1.3 below.

FPT TUD EXT.1.3

The TSF shall provide means to authenticate firmware/software updates to the TOE using a [selection: digital signature mechanism, published hash] prior to installing those updates.

#### Application Note 217

The digital signature mechanism referenced in the selection of FPT\_TUD\_EXT.1.3 is one of the algorithms specified in FCS\_COP.1/SigGen. The published hash referenced in FPT\_TUD\_EXT.1.3 is generated by one of the functions specified in FCS\_COP.1/Hash. The ST author should choose the mechanism implemented by the TOE; it is acceptable to implement both mechanisms.

When published hash values are used to secure the trusted update mechanism, an active authorization of the update process by the Security Administrator is always required. The secure transmission of an authentic hash value from the developer to the Security Administrator is one of

the key factors to protect the trusted update mechanism when using published hashes and the quidance documentation needs to describe how this transfer has to be performed. For the verification of the trusted hash value by the Security Administrator different use cases are possible. The Security Administrator could obtain the published hash value as well as the update file(s) and perform the verification outside the TOE while the hashing of the update file(s) could be done by the TOE or by other means. Authentication as Security Administrator and initiation of the trusted update would in this case be regarded as "active authorization" of the trusted update. Alternatively, the Administrator could provide the TOE with the published hash value together with the update file(s) and the hashing and hash comparison is performed by the TOE. In case of successful hash verification, the TOE can perform the update without any additional step by the Security Administrator. Authentication as Security Administrator and sending the hash value to the TOE is regarded as "active authorization" of the trusted update (in case of successful hash verification), because the Administrator is expected to load the hash value only to the TOE when intending to perform the update. As long as the transfer of the hash value to the TOE is performed by the Security Administrator, loading of the update file(s) can be performed by the Security Administrator or can be automatically downloaded by the TOE from a repository.

If the digital signature mechanism is selected, the verification of the signature shall be performed by the TOE itself. For the published hash option, the verification can be done by the TOE itself as well as by the Security Administrator. In the latter case use of TOE functionality for the verification is not mandated, so verification could be done using non-TOE functionality of the device containing the TOE or without using the device containing the TOE.

For distributed TOEs all TOE components shall support Trusted Update. The verification of the signature or hash on the update shall either be done by each TOE component itself (signature verification) or for each component (hash verification).

Updating a distributed TOE might lead to the situation where different TOE components are running different software versions. Depending on the differences between the different software versions the impact of a mixture of different software versions might be no problem at all or critical to the proper functioning of the TOE. The TSS shall detail the mechanisms that support the continuous proper functioning of the TOE during trusted update of distributed TOEs.

#### **Application Note 218**

Future versions of this cPP will mandate the use of a digital signature mechanism for trusted updates.

#### Application Note 219

If certificates are used by the update verification mechanism, certificates are validated in accordance with FIA\_X509\_EXT.1 and should be selected in FIA\_X509\_EXT.2.1. Additionally, FPT\_TUD\_EXT.2 must be included in the ST.

#### Application Note 220

"Update" in the context of this SFR refers to the process of replacing a non-volatile, system resident software component with another. The former is referred to as the NV image, and the latter is the update image. While the update image is typically newer than the NV image, this is not a requirement. There are legitimate cases where the system owner may want to rollback a component to an older version (e.g. when the component manufacturer releases a faulty update, or when the system relies on an undocumented feature no longer present in the update). Likewise, the owner may want to update with the same version as the NV image to recover from faulty storage.

All discrete firmware and software elements (e.g. applications, drivers, and kernel) of the TSF need to be protected, i.e. they should either be digitally signed by the corresponding manufacturer and subsequently verified by the mechanism performing the update or a hash should be published for them which needs to be verified before the update.

## FPT\_TUD\_EXT.2 Trusted Update based on certificates

### FPT\_TUD\_EXT.2 Trusted update based on certificates

Hierarchical to: No other components

Dependencies: FPT TUD EXT.1

FPT TUD EXT.2.1 The TSF shall not install an update if the code signing certificate is

deemed invalid.

FPT\_TUD\_EXT.2.2 When the certificate is deemed invalid because the certificate has

expired, the TSF shall [selection: allow the Administrator to choose whether to accept the certificate in these cases, accept the certificate,

not accept the certificate].

Application Note 221

Certificates may optionally be used for code signing of system software updates (FPT\_TUD\_EXT.1.3). This element must be included in the ST if certificates are used for validating updates. If "code signing for system software updates" is selected in FIA\_X509\_EXT.2.1, FPT TUD EXT.2 must be included in the ST.

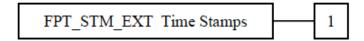
Validity is determined by the certification path, the expiration date, and the revocation status in accordance with FIA\_X509\_EXT.1. For expired certificates the author of the ST selects whether the certificate shall be accepted, rejected or the choice is left to the Administrator to accept or reject the certificate.

# Time stamps (FPT\_STM\_EXT)

#### **Family Behaviour**

Components in this family extend FPT\_STM requirements by describing the source of time used in timestamps.

#### Component levelling



FPT\_STM\_EXT.1 Reliable Time Stamps is hierarchic to FPT\_STM.1: it requires that the TSF provide reliable time stamps for TSF and identifies the source of the time used in those timestamps.

Management: FPT\_STM\_EXT.1

The following actions could be considered for the management functions in FMT:

- a) Management of the time
- b) Administrator setting of the time.

Audit: FTA SSL EXT.1

The following actions should be auditable if FAU\_GEN Security audit data generation is included in the PP/ST:

a) Discontinuous changes to the time.

## **FPT STM EXT.1 Reliable Time Stamps**

## FPT\_STM\_EXT.1 Reliable Time Stamps

Hierarchical to: No other components

Dependencies: No other components.

FPT\_STM\_EXT.1.1 The TSF shall be able to provide reliable time stamps for its own use.

FPT\_STM\_EXT.1.2 The TSF shall [selection: allow the Security Administrator to set the time,

synchronise time with an NTP server].

#### Application Note 222

Reliable time stamps are expected to be used with other TSF, e.g. for the generation of audit data to allow the Security Administrator to investigate incidents by checking the order of events and to determine the actual local time when events occurred. The decision about the required level of accuracy of that information is up to the Administrator.

The TOE depends on time and date information, either provided by a local real-time clock that is manually managed by the Security Administrator or through the use of one or more external NTP servers. The corresponding option(s) shall be chosen from the selection in FPT\_STM\_EXT.1.2. The use the automatic synchronisation with an external NTP server is recommended but not mandated. Note that for the communication with an external NTP server, FCS\_NTP\_EXT.1 shall be claimed. The ST author describes in the TSS how the external time and date information is received by the TOE and how this information is maintained.

The term "reliable time stamps" refers to the strict use of the time and date information, that is provided, and the logging of all discontinuous changes to the time settings including information about the old and new time. With this information, the real time for all audit data can be determined. Note, that all discontinuous time changes, Administrator actuated or changed via an automated process, must be audited. No audit is needed when time is changed via use of kernel or system facilities – such as daytime (3) – that exhibit no discontinuities in time.

For distributed TOEs it is expected that the Security Administrator ensures synchronization between the time settings of different TOE components. All TOE components shall either be in sync (e.g. through synchronisation between TOE components or through synchronisation of different TOE components with external NTP servers) or the offset should be known to the Administrator for every pair of TOE components. This includes TOE components synchronized to different time zones.


# **TOE Access (FTA)**

## TSF-initiated Session Locking (FTA SSL EXT)

Components in this family address the requirements for TSF-initiated and user-initiated locking, unlocking, and termination of interactive sessions.

The extended FTA\_SSL\_EXT family is based on the FTA\_SSL family.

## Component levelling



FTA\_SSL\_EXT.1 TSF-initiated session locking, requires system initiated locking of an interactive session after a specified period of inactivity. It is the only component of this family.

Management: FTA\_SSL\_EXT.1

The following actions could be considered for the management functions in FMT:

c) Specification of the time of user inactivity after which lock-out occurs for an individual user.

Audit: FTA\_SSL\_EXT.1

The following actions should be auditable if FAU\_GEN Security audit data generation is included in the PP/ST:

b) Any attempts at unlocking an interactive session.

## FTA\_SSL\_EXT.1 TSF-initiated Session Locking

#### FTA SSL EXT.1 TSF-initiated Session Locking

Hierarchical to: No other components

Dependencies: FIA UAU.1 Timing of authentication

FTA\_SSL\_EXT.1.1 The TSF shall, for local interactive sessions, [selection:

- lock the session disable any activity of the Administrator's data access/display devices other than unlocking the session, and requiring that the Administrator re-authenticate to the TSF prior to unlocking the session;
- terminate the session]


after a Security Administrator-specified time period of inactivity.

# **Communication (FCO)**

## Communication Partner Control (FCO\_CPC\_EXT)

This family is used to define high-level constraints on the ways that partner IT entities communicate. For example, there may be constraints on when communication channels can be used, how they are established, and links to SFRs expressing lower-level security properties of the channels.

## Component levelling



FCO\_CPC\_EXT.1 Component Registration Channel Definition, requires the TSF to support a registration channel for joining together components of a distributed TOE, and to ensure that the availability of this channel is under the control of an Administrator. It also requires statement of the type of channel used (allowing specification of further lower-level security requirements by reference to other SFRs).

Management: FCO\_CPC\_EXT.1

No separate management functions are required. Note that elements of the SFR already specify certain constraints on communication in order to ensure that the process of forming a distributed TOE is a controlled activity.

Audit: FCO\_CPC\_EXT.1

The following actions should be auditable if FCO CPC EXT.1 is included in the PP/ST:

- a) Enabling communications between a pair of components as in FCO\_CPC\_EXT.1.1 (including identities of the endpoints).
- b) Disabling communications between a pair of components as in FCO\_CPC\_EXT.1.3 (including identity of the endpoint that is disabled).

If the required types of channel in FCO\_CPC\_EXT.1.2 are specified by using other SFRs then the use of the registration channel may be sufficiently covered by the audit requirements on those SFRs: otherwise a separate audit requirement to audit the use of the channel should be identified for FCO\_CPC\_EXT.1.

## FCO CPC EXT.1 Component Registration Channel Definition

## FCO\_CPC\_EXT.1 Component Registration Channel Definition

Hierarchical to: No other components. Dependencies: No other components.

FCO\_CPC\_EXT.1.1 The TSF shall require a Security Administrator to enable

communications between any pair of TOE components before such

communication can take place.

FCO\_CPC\_EXT.1.2 The TSF shall implement a registration process in which components

establish and use a communications channel that uses [assignment: list of different types of channel given in the form of a selection] for at least

[assignment: type of data for which the channel must be used].

FCO\_CPC\_EXT.1.3 The TSF shall enable a Security Administrator to disable

communications between any pair of TOE components.

Application Note 223

This SFR is generally applied to a distributed TOE in order to control the process of creating the distributed TOE from its components by means of a registration process in which a component joins the distributed TOE by registering with an existing component of the distributed TOE. When creating the TSF from the initial pair of components, either of these components may be identified as the TSF for the purposes of satisfying the meaning of "TSF" in this SFR.

The intention of this requirement is to ensure that there is a registration process that includes a positive enablement step by an Administrator before components joining a distributed TOE can communicate with the other components of the TOE and before the new component can act as part of the TSF. The registration process may itself involve communication with the joining component: many network devices use a bespoke process for this, and the security requirements for the "registration communication" are then defined in FCO\_CPC\_EXT.1.2. Use of this "registration communication" channel is not deemed inconsistent with the requirement of FCO\_CPC\_EXT.1.1 (i.e. the registration channel can be used before the enablement step, but only in order to complete the registration process).